

## CCR S.A. Corporate Taxpayer's ID (CNPJ/MF) Nr. 02.846.056/0001-97 State Registry (NIRE) Nr. 35.300.158.334

## NOTICE TO THE MARKET

CCR S.A. ("CCR" or "Company") (B3: CCRO3; Bloomberg: CCRO3BZ; Reuters: CCRO3.SA), following up on the Material Facts disclosed on March 18, 2020, and March 21, 2020, and given the position adopted by the Company to issue a weekly newsletter, on its website, to provide information on the flow in concessions under CCR's management, in an aggregated manner by Division (Infra SP, LAM Vias, Mobility and Airport), announces to its shareholders and the market in general, the consolidated result of the survey referring to highway traffic as equivalent vehicles, urban mobility as passengers transported, airports as passengers boarded, all shown in the weekly newsletter from November 27, 2020, to December 03, 2020, as follows:

	Equivalent Vehicles					
Unit	November 27 to December 03, 2020 vs November 27 to December 03, 2019			January 01 to December 03, 2020 vs January 01 to December 03, 2019		
	Passenger	Commercial	Total	Passenger	Commercial	Total
CCR	-4.4%	15.5%	6.4%	-15.3%	8.6%	-2.6%
CCR without ViaSul <sup>(1)</sup>	-7.6%	8.0%	0.9%	-19.9%	2.5%	-7.9%
CCR INFRA SP <sup>(2)</sup>	-10.2%	7.7%	-1.4%	-21.2%	2.1%	-9.8%
AutoBAn	-13.1%	9.1%	-1.5%	-24.1%	4.5%	-9.3%
ViaOeste	-8.9%	7.4%	-2.5%	-19.4%	3.2%	-10.6%
CCR LAM VIAS <sup>(2)</sup>	12.1%	27.4%	21.9%	0.9%	18.5%	12.0%
CCR LAM VIAS without ViaSul	1.0%	8.4%	6.0%	-15.9%	3.0%	-3.6%
NovaDutra	-3.2%	5.7%	2.7%	-19.6%	-1.6%	-8.2%
RodoNorte	-0.4%	8.0%	6.3%	-10.8%	9.9%	5.3%
MSVia	4.3%	18.8%	15.8%	-10.5%	2.3%	-0.4%

(1) ViaSul: collection started on February 15, 2019 (P2 and P3) and February 9, 2020 in other regions (P1, P4, P5, P6 and P7)

(2) CCR INFRA SP and CCR LAM VIAS consolidate data from other concessions, in addition to the publicly held companies mentioned above.

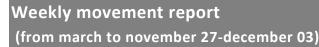




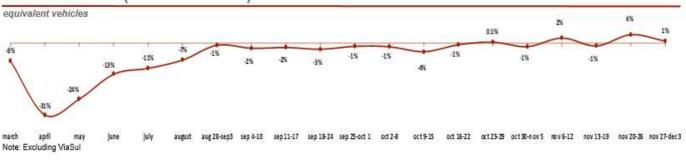




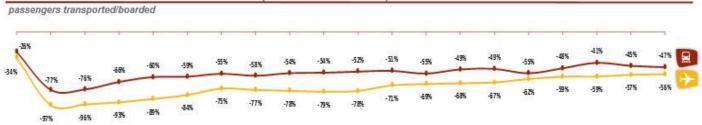
	Passen	Passengers				
Unit	November 27 to December 03, 2020 vs	January 01 to December 03, 2020 vs				
	November 27 to December 03, 2019	January 01 to December 03, 2019				
CCR Mobility	-46.5%	-46.6%				
	Passen	Passengers				
Unit	November 27 to December 03, 2020 vs	January 01 to December 03, 2020 vs				
	November 27 to December 03, 2019	January 01 to December 03, 2019				
CCR Airports	-55.7%	-62.1%				
CENAIIPOILS	-33.776	-02.1/0				



## HIGHWAYS - (2020 vs 2019)



## MOBILITY AND AIRPORTS - (2020 vs 2019)



march april may june july august aug 28-sep3 sep 4-10 sep 18-24 sep 25-oct1 oct 28 oct9-15 oct16-22 oct23-29 oct30-nov 5 nov 6-12 nov 13-19 nov 20-26 nov 27-dec 3 Note: About urban mobility in terms of passengers transported and airports in number of passengers boarded.





CCR Group remains committed to the safety of its employees and the communities in its operating regions to fight against the Coronavirus pandemic (COVID-19).

São Paulo/SP, December 04, 2020.

CCR S.A. WALDO PEREZ Investor Relations Officer





