



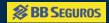
### **INDEX**

MANAGEMENT COMMENTS ON PERFORMACE	1
STATEMENT OF INCOME	2
STATEMENT OF COMPREHENSIVE INCOME	3
BALANCE SHEET	4
STATEMENT OF CASH FLOWS	5
STATEMENT OF CHANGES IN EQUITY	6
STATEMENT OF VALUE ADDED	7
EXPLANATORY NOTES TO THE FINANCIAL STATEMENTS	8
1 - OPERATIONAL CONTEXT	8
2 - PRESENTATION OF FINANCIAL STATEMENTS	g
3 – DESCRIPTION OF KEY ACCOUNTING POLICIES	10
4 – ACQUISITIONS, DISPOSALS AND CORPORATE RESTRUCTURINGS	16
5 – RISK MANAGEMENT	16
6 - SEGMENT INFORMATION	20
7 - INVESTMENTS IN ASSOCIATES	22
8 - COMMISSIONS INCOME	39
9 – COSTS OF SERVICES PROVIDED	39
10 – PERSONNEL EXPENSES	39
11 - ADMINISTRATIVE EXPENSES AND SALES	40
12 – TAXES	
13 – OTHER INCOME AND EXPENSE	43
14 – FINANCIAL RESULT	43
15 – CASH AND CASH EQUIVALENTS	43
16 - FINANCIAL INSTRUMENTS	44
17 - DIVIDENDS RECEIVABLE	44
18 - COMMISSIONS RECEIVABLE	45
19 – INTANGIBLE ASSET	45
20 - OTHER ASSETS	45
21 – CORPORATE AND STATUTORY OBLIGATIONS	46
22 – PROVISIONS AND CONTINGENT LIABILITIES	46
23 - UNEARDED COMMISSIONS	48
24 – OTHER LIABILITIES	49
25 – EQUITY	49
26 DELATED BARTY TRANSACTIONS	E4

## REPORT OF INDEPENDENT AUDITORS FOR FINANCIAL STATEMENTS

DECLARATION OF THE MEMBERS OF THE EXECUTIVE BOARD ABOUT THE FINANCIAL STATEMENTS
DECLARATION OF THE MEMBERS OF THE EXECUTIVE BOARD ON THE REPORT OF THE INDEPENDENT AUDITORS

**MEMBERS OF THE MANAGEMENT BODIES** 



### MANAGEMENT COMMENTS ON PERFORMACE

#### Dear Shareholders,

We present the Financial Statement of BB Seguridade Participações S.A ("BB Seguridade") for the first quarter of 2024, in accordance with the International Financial Reporting Standards (IFRS) and the pronouncements of the Accounting Pronouncements Committee (CPC), including the IFRS 17.

In the first quarter of 2024, BB Seguridade reported net income of R\$2,023 million (+10.4 YoY). The main highlights explaining the R\$190.1 million increase of net income as compared to the 1Q23 were:

- Brasilseg (+R\$148.9 million boosted by the improvement of insurance margin, largely driven by the higher release
  of CSM in the credit life insurance contracts measured by the BBA model, with the incorporation of new contracts to
  the CSM balance, whose revenues releases in a faster pace in the beginning of the contract. Additionally, the
  increase in the results of insurance contracts measured by the PAA model, due to the growth or premiums and lower
  loss ratio as compared to 1Q23, also contributed to the rise of insurance margin;
- BB Corretora (+R\$85.6 million): justified by the evolution of brokerage revenues, the EBIT margin improvement
  and the higher net investment income, which is explained by the drop of expenses with interest accrual on dividends
  payable, due to the lower average Selic rate, and by the R\$1.1 billion expansion of the average balance of cash and
  financial investments; and
- **Brasilcap (+R\$5.4 million):** led by the growth of net investment income, with an increase in the average balance of financial investments and an improvement in the financial spread driven by the reduction in the cost of liabilities.

The result originating from Brasilprev was R\$61.4 million lower (-13.2%) than that observed in the same period of 2023, due to the drop in financial results, mainly explained by the contraction of both the IPCA (1Q24: +1.4% | 1Q23: +2.1%) and the IGP-M (1Q24: -0.9% | 1Q23: +0.2%), the main indexes pegged to the financial investment portfolio guaranteeing the defined benefit plans reserves, in addition to the negative mark-to-market impact from investments for trading. However, part of this drop was offset by: (i) the greater release of CSM relating to PGBL and VGBL plans, mainly reflecting the increase in revenue from management fees; and (ii) the reduction in the loss component of traditional plans, which was registered in the transition to the new accounting standard (IFRS 17), due to the greater volume of redemptions in the quarter which deviates from the estimates adopted at that time and contributes to the reduction of onerousness.

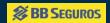
In 1Q24, the holding's other income and expenses recorded a negative balance R\$860 thousand lower than that reported in the same period of 2023. The drop is explained by lower expenses with taxes on financial income, with the drop in the average Selic rate and the lower volume of income from interest accrual on dividends receivable, and by the reduction of personnel expenses, after the review of the reimbursement percentages between the holdings and BB Corretora. On the other hand, part of this reduction was offset by:

- lower volume of revenues from the ADR Level I program recorded in other operating revenues and expenses; and
- greater constitution of provisions for contingencies, to face labor lawsuits with reclassification from "possible" to "probable" loss.

The net investment income increased 496.0% YoY, attributed to the drop in financial expenses (-50.0%), with a reduction in the volume of interest accrual on dividends payable. On the other hand, financial income was 34.6% lower in the quarter, considering the contraction in the average Selic rate and the lower volume of income from interest accrual on dividends receivable.

For more information regarding BB Seguridade's performance, including a management analysis of its investees, refer to the Performance Analysis document, available on the IR website, at www.bbseguridaderi.com.br, Financial Information menu, Results Center option.

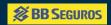
.



## STATEMENT OF INCOME

				R\$ thousand (except	earnings per share)
		Parent		Cons	olidated
	Note	1st Quarter 2024	1st Quarter 2023	1st Quarter 2024	1st Quarter 2023
Operating Income		2,016,237	1,836,111	2,409,697	2,193,298
Equity income	[7.b]	2,016,237	1,836,111	1,218,980	1,125,031
Net commissions income	[8]			1,190,717	1,068,267
Cost of Services Provided	[9]	_		(46,016)	(50,722)
Gross Profit		2,016,237	1,836,111	2,363,681	2,142,576
Other Income and Expenses		(4,604)	(5,464)	(44,059)	(39,514)
Personnel expenses	[10]	(2,897)	(3,640)	(21,139)	(19,562)
Administratives and sales expenses	[11]	(768)	(721)	(13,019)	(9,029)
Tax expenses	[12.c]	(2,682)	(4,080)	(9,111)	(12,106)
Other	[13]	1,743	2,977	(790)	1,183
Income Before Financial Revenue and Expenses		2,011,633	1,830,647	2,319,622	2,103,062
Financial Result	[14]	13,779	2,312	116,420	96,198
Financial revenue		53,524	81,823	156,422	175,795
Financial expenses		(39,745)	(79,511)	(40,002)	(79,597)
Income Before Taxes		2,025,412	1,832,959	2,436,042	2,199,260
Income Tax and Social Contribution	[12.a]	(2,367)		(412,997)	(366,301)
Net Income		2,023,045	1,832,959	2,023,045	1,832,959
Number of shares	[25.d]	2.000.000.000	2.000.000.000	2.000.000.000	2.000.000.000
Weighted average number of shares - basic and diluted	[25.a]	1.974.952.316	1.996.734.226	1.974.952.316	1.996.734.226
Basic and diluted earnings per share (R\$)	[25.a]	1,02	0,92	1,02	0,92

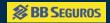
The explanatory notes are an integral part of the interim financial statements.



# STATEMENT OF COMPREHENSIVE INCOME

					R\$ thousand
			Parent	Con	solidated
	Note	1st Quarter 2024	1st Quarter 2023	1st Quarter 2024	1st Quarter 2023
Net Income		2,023,045	1,832,959	2,023,045	1,832,959
Share of Comprehensive Income Investments in Equity Holdings		468,785	185,388	468,785	185,388
Gains/(losses) on financial assets available for sale	[25.g]	1,135,461	46,955	1,135,461	46,955
Other comprehensive results					
Effects CPC 50	[25.g]	(354,563)	261,936	(354,563)	261,936
Other		373	79	373	79
Tax effect		(312,486)	(123,582)	(312,486)	(123,582)
Total Comprehensive Income		2,491,830	2,018,347	2,491,830	2,018,347


The explanatory notes are an integral part of the interim financial statements.



## **BALANCE SHEET**

	_	Parent	<u>:</u>	Consolida	ated
	Note	Mar 31, 2024	Dec 31, 2023	Mar 31, 2024	Dec 31, 2023
Current Assets		333,634	3,039,549	4,646,685	5,933,758
Cash and cash equivalents	[15]	310,326	645,070	3,472,109	4,752,742
Dividends/interest on equity receivable	[17]		2,362,126		444
Current tax assets	[12.d]	8,953	18,827	12,393	42,584
Commissions receivable	[18]			1,149,333	1,128,077
Other assets	[20]	14,355	13,526	12,850	9,911
Non-Current Assets		11,754,656	9,247,072	13,204,022	12,338,864
Financial assets at fair value through profit or loss	[16.a]	25,601	21,020	1,653,993	1,607,391
Current tax assets	[12.d]	111,586	93,591	143,111	100,967
Deferred tax assets	[12.e]	363	222	14,160	13,244
Commissions receivable	[18]			1,198,016	1,046,897
Investments in associates	[7.b]	11,613,627	9,128,605	9,949,005	9,331,907
Intangible	[19]	3,361	3,585	3,361	3,585
Other assets	[20]	118	49	242,376	234,873
Total Assets		12,088,290	12,286,621	17,850,707	18,272,622
Current Liabilities		67,626	2,469,986	2,687,653	5,478,106
Statutory obligation	[21]	306	2,455,309	306	2,455,309
Contingent liabilities	[22]	731	500	17,770	15,889
Current tax liabilities	[12.g]	1,741	689	332,296	950,663
Unearned commissions	[23]			2,191,412	1,952,798
Other liabilities	[24]	64,848	13,488	145,869	103,447
Non-Current Liabilities		338	153	3,142,728	2,978,034
Contingent liabilities	[22]	338	153	14,896	14,110
Deferred tax liabilities	[12.h]			228,565	228,565
Unearned commissions	[23]			2,899,267	2,735,359
Total Liabilities		67,964	2,470,139	5,830,381	8,456,140
Equity		12,020,326	9,816,482	12,020,326	9,816,482
Capital	[25.d]	6,269,692	6,269,692	6,269,692	6,269,692
Capital reserves	[25.e]	919	1,805	919	1,805
Income reserves	[25.e]	4,446,836	4,446,836	4,446,836	4,446,836
Treasury shares	[25.f.1]	(991,142)	(704,030)	(991,142)	(704,030)
Other accumulated comprehensive income	[25.g]	270,964	(197,821)	270,964	(197,821)
Retained earnings		2,023,057		2,023,057	
Total Equity		12,020,326	9,816,482	12,020,326	9,816,482
Total Liabilities and Equity		12,088,290	12,286,621	17,850,707	18,272,622


The explanatory notes are an integral part of the interim financial statements.



# STATEMENT OF CASH FLOWS

		Pare	ent	Consolidated			
	Note	1 <sup>st</sup> Quarter 2024	1st Quarter 2023	1st Quarter 2024	1 <sup>st</sup> Quarter 2023		
Cash flow from operating activities							
Net profit		2,023,045	1,832,959	2,023,045	1,832,959		
Adjustment to net profit:							
Equity income	[7.b]	(2,016,237)	(1,836,111)	(1,218,980)	(1,125,031)		
Net increase in dividends and interest on shareholders' equity		4,473	(204)	38,377	77,280		
Net increase in financial assets at fair value through profit or loss				(42,021)	(23,214)		
Other adjustments		666	1,022	2,917	2,476		
Adjustment to net profit		11,947	(2,334)	803,338	764,470		
Changes in balance sheet items:							
Financial assets at fair value through profit or loss		(4,581)	818	(4,581)	818		
Current tax assets and deferred tax assets		(8,262)	(16,108)	(12,869)	(40,507)		
Commissions receivable				(172,375)	(17,554)		
Other assets		(898)	(1,613)	(10,442)	(7,477)		
Unearned commissions				402,522	189,067		
Current tax liabilities and deferred tax liabilities		1,052	526	(618,367)	(705,202)		
Other liabilities		51,360	(1,355)	42,422	5,186		
Cash provided by operating activities		50,618	(20,066)	429,648	188,801		
Cash flow from investment activities							
Investments in financial assets at fair value through profit or loss					(634,069)		
Dividends received	[7.b]	2,396,030	3,760,838	1,071,111	934,500		
Acquisition Asset			(88)		(88)		
Cash provided by investment activities		2,396,030	3,760,750	1,071,111	300,343		
Cash flow from financing activities							
Dividends paid		(2,493,394)	(3,751,008)	(2,493,394)	(3,751,008)		
Share repurchase		(287,998)		(287,998)			
Cash flow provided by financing activities		(2,781,392)	(3,751,008)	(2,781,392)	(3,751,008)		
Net change in cash and cash		(334,744)	(10,324)	(1,280,633)	(3,261,864)		
equivalents	[4.5]	, , ,	, , ,	*** ***	, , ,		
Opening balance	[15]	645,070	59,003	4,752,742	6,076,618		
Closing balance	[15]	310,326	48,679	3,472,109	2,814,754		
Increase (decrease) in cash and cash equivalents		(334,744)	(10,324)	(1,280,633)	(3,261,864)		
Complementary information on operations							
operations		(561)	<u></u>	(712 385)	(695 669)		
		(561) (1,050)		(712,385) (272,966)	(695,669) (265,604)		


The explanatory notes are an integral part of the interim financial statements.



## STATEMENT OF CHANGES IN EQUITY

									R\$ thousand
			Capital	Profit I	Reserves	Treasury	Other accumulated	Retained Earnings/	
Event	Note	Capital	Reserves	Legal Reserve	Statutory Reserve	Shares	comprehensive income	Accumulated Losses	Total
Balances at Dec 31, 2022 (Restated balances)		6,269,692	1,571	302,229	1,250,000	(80,344)	(341,992)	635,574	8,036,730
Share-based payment transactions			230			586			816
Other comprehensive income - Financial Instruments							28,174		28,174
Other comprehensive income - Effects CPC 50							157,162		157,162
Other comprehensive income							52		52
Net Income for the Period					_			1,832,959	1,832,959
Balances at Mar 31, 2023 (Restated balances)		6,269,692	1,801	302,229	1,250,000	(79,758)	(156,604)	2,468,533	10,055,893
Changes in the period			230		-	586	185,388	1,832,959	2,019,163
Balances at Dec 31, 2023		6,269,692	1,805	699,589	3,747,247	(704,030)	(197,821)		9,816,482
Share buyback	[25.f3]					(287,998)			(287,998)
Share-based payment transactions	[25.f2]		(886)			886			
Other comprehensive income - Financial Instruments	[25.g]						681,277		681,277
Other comprehensive income - Effects CPC 50	[25.g]						(212,738)		(212,738)
Other comprehensive income							246		246
Prescribed dividends								12	12
Net Income for the Period					-		-	2,023,045	2,023,045
Balances at Mar 31, 2024		6,269,692	919	699,589	3,747,247	(991,142)	270,964	2,023,057	12,020,326
Changes in the period		_	(886)		-	(287,112)	468,785	2,023,057	2,203,844

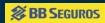
The explanatory notes are an integral part of the interim financial statements. The restatements (retrospective applications) refer to the adoption of CPC 50 [IFRS 17] – Insurance Contracts and CPC 48 [IFRS 9] – Financial Instruments. Other comprehensive income is presented net of tax effects.



## **STATEMENT OF VALUE ADDED**

		Pai	ent	Conso	R\$ thousand
	Note	1st Quarter 2024	1st Quarter 2023	1st Quarter 2024	1st Quarter 2023
Income		2,356	3,018	1,351,892	1,210,808
Commissions income				1,346,183	1,207,177
Other income		2,356	3,018	5,709	3,631
Input Acquired from Third Parties		(1,181)	(531)	(64,397)	(61,047)
Administrative expenses diverse		(610)	(530)	(12,207)	(8,197)
Cost of services provided	[9]			(46,016)	(50,722)
Other expenses		(571)	(1)	(6,174)	(2,128)
Gross Added Value		1,175	2,487	1,287,495	1,149,761
Depreciation and amortization		(42)	(40)	(325)	(320)
Net Added Value Generated by the Entity		1,133	2,447	1,287,170	1,149,441
Added Value Received Through Transfer		2,069,761	1,917,934	1,375,402	1,300,826
Equity in the earnings of associates	[7.b]	2,016,237	1,836,111	1,218,980	1,125,031
Financial income	[14]	53,524	81,823	156,422	175,795
Total Added Value to Distribute		2,070,894	1,920,381	2,662,572	2,450,267
Distribution of Added Value		2,070,894	1,920,381	2,662,572	2,450,267
Personnel		2,486	3,122	18,077	16,533
Direct remuneration - Earnings and fees		1,768	2,174	12,653	11,542
Benefits and training		405	497	3,243	2,959
FGTS		128	141	961	852
Other charges		185	310	1,220	1,180
Taxes, fees and contributions		5,460	4,598	580,636	520,346
Federal		5,460	4,598	549,462	492,947
Municipal				31,174	27,399
Remuneration of third-party capital		39,903	79,702	40,814	80,429
Interest	[14]	39,745	79,511	40,002	79,597
Rents		158	191	812	832
Equity remuneration		2,023,045	1,832,959	2,023,045	1,832,959
Retained earnings for the period		2,023,045	1,832,959	2,023,045	1,832,959

The explanatory notes are an integral part of the interim financial statements.



#### **EXPLANATORY NOTES TO THE FINANCIAL STATEMENTS**

### 1 - OPERATIONAL CONTEXT

BB Seguridade Participações S.A. ("BB Seguridade" or "Company") is a *holding* company controlled by Banco do Brasil SA, incorporated on December 20th, 2012, which operates in insurance business. It is a publicly-held corporation and its shares are traded on the Novo Mercado segment of B3 SA - Brazil, Stock, Counter, under the code "BBSE3", and its ADRs (*American Depositary Receipts*) on the *Over-the-Counter* market in the United States of America under the code "BBSEY".

It is registered with the CNPJ under No. 17.344.597/0001-94 and headquartered in the Northern Local Government Sector, Quadra 05, Lote B, Torre Sul, 3rd Floor, Banco do Brasil Building, Asa Norte, Brasília, Distrito Federal, Brazil.

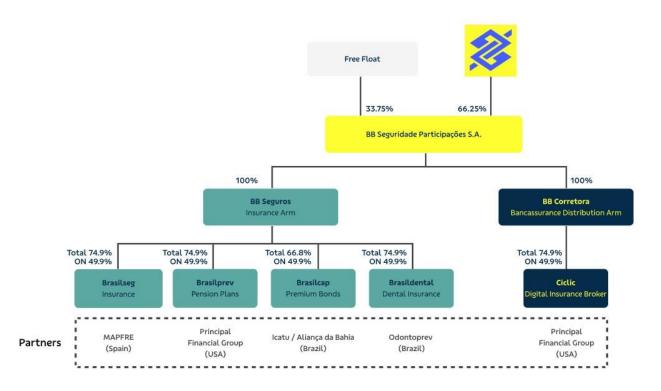
Its corporate purpose is to participate in insurance companies, capitalization companies, open supplementary pension entities and private health care plans, as well as in other companies whose corporate purpose is the brokerage and feasibility of business involving insurance companies in the elementary, life, health, capitalization, pension and asset management fields.

BB Seguridade has, among its equity stake, two wholly-owned subsidiaries, BB Seguros Participações S.A. ("BB Seguros") and BB Corretora de Seguros e Administradora de Bens S.A. ("BB Corretora"), the corporate structure that makes up the BB Seguridade Group ("Group").


Such stake are currently organized into two segments: risk and accumulation businesses, which operate insurance, open pension funds, capitalization and dental care plans products through BB Seguros with private partners; and distribution business, which sells insurance, open pension funds, capitalization bonds and private dental care plans, through BB Corretora, in addition to an investment that operates in the distribution of insurance products through digital channels.

In the risk and accumulation business, the Group operates through stakes in the companies BB MAPFRE, Brasilprev, Brasilcap and Brasildental, which are directly invested in by BB Seguros, and indirectly in the companies Brasilseg and Aliança do Brasil Seguros, subsidiaries of BB MAPFRE. In the distribution business, it operates through BB Corretora, which holds a stake in the investee Ciclic.

We present below the corporate structure of the Company:



BB MAPFRE has a direct stake in the companies Brasilseg Companhia de Seguros and Aliança do Brasil Seguros S.A. and indirect in the company Broto S.A. (invested by Brasilseg).



#### 2 - PRESENTATION OF FINANCIAL STATEMENTS

### a) Statement of Compliance

The consolidated financial statements were prepared and are being presented in accordance with the International Financial Reporting Standards (IFRS), issued by the International Accounting Standards Board (IASB) and with the accounting practices adopted in Brazil.

The individual financial statements have been prepared in accordance with the accounting guidelines derived from Brazilian corporation law and are presented in compliance with accounting practices adopted in Brazil, including pronouncements issued by the Comitê de Pronunciamentos Contábeis – CPC (Accounting Pronouncements Committee), approved by Comissão de Valores Mobiliários - CVM (Securities Commission).

All the relevant information specific to the financial statements are evidenced and correspond to those used by the Company's Management.

These financial statements were approved and authorized by BB Seguridade's Executive Board on May 03, 2024.

#### b) Continuity

Management evaluated the capacity of BB Seguridade to continue normally operating and it is convinced that it has the resources to continue its business in the future. In addition, Management is not aware of any material uncertainties that could generate significant doubts about its ability to continue operating, Accordingly, these consolidated and individual financial statements were prepared based on the assumption of operating continuity.

#### c) Measurement Basis of Assets and Liabilities

These individual and consolidated financial statements were prepared using historical cost as a measurement basis, except when otherwise indicated.

#### d) Functional and Presentation Currency

BB Seguridade's financial statements, for functional and presentation currency purposes, are presented in Reais (R\$).

#### e) Consolidation Basis

The consolidated financial statements of the BB Seguridade and subsidiaries are included the consolidation of assets and liabilities from BB Seguridade and its controlled entities, as follows:

Company	Activity	Country of	% Share		
Сопрапу	Activity	constitution	Mar 31, 2024	Dec 31, 2023	
BB Seguros Participações S.A.	Holding	Brazil	100%	100%	
BB Corretora de Seguros e Administradora de Bens S.A.	Brokerage	Brazil	100%	100%	

The intra-group balances and transactions, such as any unrealized income or expenses on transactions between companies of the consolidated, are eliminated in preparing the consolidated financial statements.


## f) Seasonality of Operations

BB Seguridade and its owned subsidiaries consider the nature of their transactions as non-seasonal and non-cyclical, taking into account the activities carried out by the Group. Consequently, no specific disclosures are provided in these notes.

## g) Main Judgments and Accouting Estimates

The preparation of financial statements in accordance with accounting practices adopted in Brazil and IFRS requires Management to make judgments and estimates that affect the recognized values of assets, liabilities, revenues and expenses. The estimates and assumptions adopted are analyzed on an ongoing basis, with any revisions made recognized in the year in which the estimate is reevaluated, with prospective effects. It should be noted that the results achieved may be significantly different from current estimates.

Considering that, in many situations, there are alternatives to accounting treatment, the results disclosed could be different if a different treatment was chosen. Management considers that the choices are appropriate and that the financial statements adequately present the financial position of BB Seguridade, the results of its operations and its cash flows, individual and consolidated, in all materially relevant aspects. Significant assets and liabilities subject to these estimates and assumptions encompass items for which an evaluation at fair value is necessary. The most relevant applications of the exercise on estimates judgments and usage occur in: Fair value of Financial Instruments, Impairment of Financial Assets, Impairment of Non-Financial Assets, Income Taxes, Deferred Taxes and Provisions and Contingent Liabilities.



#### 3 - DESCRIPTION OF KEY ACCOUNTING POLICIES

Accounting practices are the principles, bases, conventions and specific rules applied by BB Seguridade in the preparation and presentation of interim financial statements. BB Seguridade applied accounting policies consistently to all periods presented in these interim financial statements.

#### a) Revenue and Expense Recognition

Revenues and expenses are recognized on an accrual basis and are reported in the financial statements for the periods to which they refer. Revenues are increases in assets, or decreases in liabilities, resulting in increases in the shareholders' equity, except for those referring to contributions from holders of rights on the equity.

This concept is applied to the main revenues arising from the activities of BB Seguridade and its investees, namely:

- **a.1)** Revenue from investments in shareholdings Revenue from the application of the equity method for assessment of the investments in shareholdings are recognized in proportion to the BB Seguridade's equity on the investees' income, according to the CPC 18 (R2) [IAS 28] Investments in Associates and Joint Ventures.
- **a.2)** Revenue from commissions Revenue from commissions are recognized pro rata when its value, its related costs and the conclusion stage of the transaction can be measured reliably and when its related economic benefits are likely to be effective, according to the CPC 47 [IFRS 15] Revenue from Contracts with Customers.

In order to recognize its revenue, BB Corretora uses a five-stage model concept to determine when to recognize the revenue: i) identification of the contract; ii) identification of the performance obligations; iii) determination of the price for the transaction; iv) allocation of the price for the transaction and v) recognition of revenue.

Revenues from commissions are recognized when the Company meets (or as the Company meets) its performance obligation when transferring the goods and services (in other words, assets) in agreement with a client. Revenues from commissions arises from the segments of people insurance, casualty insurance, pension plans, capitalization and health insurance. These revenues are recognized over time (products with an established validity), where the performance obligation is diluted linearly over the lifetime of the product/insurance, or at a specific time (monthly products), where the performance obligation is due monthly, according to the characteristics of the products.

In cases of return of the Premium to the insured parties, the broker reimburses, to the insurer, the commission received in proportion to the value refunded in relation to the remaining period of the policy.

For insurance whose expiry date is not objectively established (monthly insurance), monthly payment of premiums is decisive for the continuity of the policies, and, in general, there are no refund of the commissions.

For the monitoring and control of brokerage commissions, BB Corretora uses the ERP (Enterprise Resource Planning) system, which has a specific module for brokerage, called "Motor de Cálculo". The purpose of this module is to receive, in a standardized manner, all the necessary information from the investees and Banco do Brasil, allowing the automation of the quantitative and qualitative analyzes of the sales operations and accounts receivable operations of the security products, allowing greater control and reconciliation of brokerage values, in addition to allowing the automatic accounting.

**a.3) Financial revenues and expenses –** Revenues and expenses from financial instruments arising from assets and liabilities that generate and pay for monetary correction and/or interest, as well as the values related to the correction of the fair value, are recognized in the income for the fiscal year on an accrual basis, using the effective interest rate method, according to the CPC 48 [IFRS 9] – Financial Instruments.

In the case of instruments measured at fair value through income (in accordance with item c.3 below), the fair value is determined as described in item c.4.


#### b) Cash and cash equivalents

Cash and cash equivalents are represented by cash available in national currency and investments in committed operations, with high liquidity and insignificant risk of change in value, with maturity equal to or less than 90 days.

#### c) Financial instruments

The financial instruments are classified in relation to the business model and the contractual characteristics of the cash flows of the instruments according to the CPC 48 [IFRS 9] – Financial Instruments.

Financial instruments are initially measured at fair value plus the transaction cost, except when financial assets and liabilities are recorded at fair value through the income.



Financial assets and liabilities can be classified into one of the categories: i) financial instrument measured at fair value through the income, ii) financial instrument measured at amortized cost and; iii) financial instrument measured at fair value through other comprehensive income.

The main financial instruments of BB Seguridade and its subsidiaries are securities held in custody at Banco do Brasil (repurchase agreement operations and LFTs - Financial Treasury Bills).

During the period, there was no use of derivative instruments by the Group.

**c.1)** Amortized Cost - This category includes financial assets held (i) for the purpose of receiving its contractual cash flow rather than for sale with realization of profits or losses and (ii) whose contractual terms generates cash flows at specified dates exclusively for principal payments and interest payments on the outstanding principal value.

Commissions receivable are recognized as financial assets measured at amortized cost.

**c.2) Fair value through other comprehensive income - VJORA -** This category includes financial assets held (i) both for the receipt of its contractual cash flow and for sale with realization of profits or losses and (ii) whose contractual terms generates cash flows at specified dates exclusively for principal payments and interest payments on the outstanding principal value.

For the period, the Group did not have financial assets classified in this category.

**c.3)** Fair value through profit or loss (VJR) - Financial assets that are not measured at amortized cost or at fair value through other comprehensive income are classified in this category.

Repurchase agreements backed by federal public securities and LFTs - Financial Treasury Bills are recognized as financial assets measured at fair value through profit or loss.

**c.4) Determination of fair value -** Fair value is the price that would be received for the sale of an asset or would be paid by the transfer of a liability in a non-forced transaction between market participants at the measurement date.

The fair value of financial instruments traded in active markets on the base date of the balance sheet is based on the quoted market price or on the quotation of the over-the-counter price (selling price for purchased positions or purchasing price for sold positions), without any deduction of transaction cost.

In situations where there is no market price for a particular financial instrument, its fair value is estimated on the basis of valuation methods commonly used in the financial markets, which are appropriate to the specific characteristics of the instrument and capture the various risks to which it is exposed. The valuation methods include: the discounted cash flow method, comparison to similar financial instruments for which there is a market with observable prices, option pricing model, credit models and other known valuation models.

The internal pricing models may involve some level of estimation and judgment by the Administration, whose intensity will depend, among other factors, on the complexity of the financial instrument.


**c.5) Financial liabilities** - An instrument is classified as a financial liability when there is a contractual obligation, of which its settlement is made through the delivery of money or other financial asset, regardless of its legal form. Financial liabilities include short-term and long-term debt that are initially measured at fair value, which is the net value received of costs levied upon the transaction and, subsequently, upon the amortized cost.

#### d) Write-off of Financial Assets and Financial Liabilities

- **d.1) Financial assets** A financial asset is written off when: (i) the contractual rights related to the respective cash flows expire; (ii) most of the risks and benefits associated with the asset is transferred to third parties; or (iii) when control over the asset is transferred, even if part of the risks and benefits associated with its holding is retained.
- **d.2) Financial liabilities** A financial liability is written off when its obligation is eliminated, canceled or expired. If an existing financial liability is replaced by another from the same creditor in substantially different terms, or the terms of the existing liability are substantially modified, such modification is treated as a write-off of the original liability and as the recognition of a new liability, and the difference between the book values is recognized in the income.

## e) Reduction in the Recoverable Value of Financial Assets - Impairment

For the recoverable value of financial assets (impairment), the CPC 48 [IFRS 9] – Financial Instruments considers the expected credit losses, which are a weighted estimate of the probability of credit losses (that is, the present value of all cash deficits) over the expected life of the financial instrument.



Cash deficit is the difference between the cash flows due to the entity according to the contract and the cash flows that the entity expects to receive. As the expected credit losses consider the value and timing of the payments, the credit loss occurs even if the entity expects to be paid in full, but after the due date stipulated by the contract.

For the impairment of commissions receivable, the simplified approach allowed by the CPC 48 [IFRS 9] for commercial receivables was used, in which the recognition of expected credit losses follows the model for the entire life of the instrument.

Annually or whenever there is an indication that the financial asset may be devalued, an assessment to check if there is any objective evidence of impairment of its financial assets is carried out at BB Seguridade, in accordance with the CPC 48 [IFRS 9] – Financial Instruments.

During the period, there were no losses due to devaluation of BB Seguridade Group's financial assets.

#### f) Share Premium and Other Intangible Assets

The share premium generated on the acquisition of investments on shareholdings is accounted for considering the fair value assessment of the identifiable assets and the assumed liabilities of the acquired company on the acquisition date and, in accordance with the applicable standards, is not amortized. However, it is tested, at least annually, for impairment purposes. After the initial recognition, the share premium is measured at cost minus any accrued impairment losses.

Intangible assets are separately recognized from the share premium when they are separable or arise from contractual rights or other legal rights, their fair value can be measured reliably and it is probable that the expected future economic benefits will be transferred to BB Seguridade. The cost of intangible assets acquired in a business combination is its fair value at the acquisition date. The other acquired intangible assets, not linked to the business combination, are initially measured at cost.

The useful live of intangible assets is considered to be definite or indefinite. Intangible assets with defined useful lives are amortized over the course of their economic life. They are initially registered at cost, minus the accrued amortization and impairment losses. Intangible assets with indefinite useful lives are recorded at cost minus any impairment losses.

The period and method for the amortization of intangible assets with definite useful lives are reviewed, at a minimum, annually. Changes in the expected useful life or proportion of expected use of the future benefits incorporated to the asset are recognized through changes in the period or method for the amortization, when appropriate, and treated as changes in accounting estimates.

The costs incurred related to the acquisition, production and development of software are capitalized and registered as intangible assets. Expenditures from the research phase are registered as expenses.

The expense with the amortization of intangible assets with definite useful life and impairment losses are recognized in the income for the year in the line "Other" of the Income Statement.

#### g) Reduction in the Recoverable Value of Non-Financial Assets - Impairment

Annually or whenever there is an indication that the asset may be devalued, an assessment, based on internal and external sources of information, to check if there is any indication that a non-financial asset may be with recoverability problems is carried out. If there is such indication, the asset's recoverable value is estimated. The recoverable value of the asset is the highest between its fair value minus the costs to sell it or its value in use.

Whether there was any indication of reduction in the recoverable value, the impairment test of an intangible asset with indefinite useful life is annually carried out, including the share premium acquired in a business combination, or an intangible asset not yet available for use. This test can be carried out at any time during an annual period, provided it is performed at the same time each year.


In the event that the recoverable value of the asset is lower than its book value, the book value of the asset is reduced to its recoverable value through recording an impairment loss, for which the consideration is recognized in the income statement for the period in which it occurs, in other Operating Expenses/Revenues.

Annually, it is further assessed if there is any indication that a loss by impairment recognized in previous fiscal years for an asset other than the share premium for expected future profitability, might no longer exist or may have been reduced. If there is such indication, the recoverable value of this asset is estimated. The reversal of a loss by impairment of an asset will be immediately recognized in the income for the fiscal year, as a rectifier of the balance of other Operating Expenses/Revenues.

During the period, there were no losses due to the devaluation of non-financial assets of the BB Seguridade Group.

#### h) Investments in Associates

Under the equity method, the investment is initially measured at cost and subsequently adjusted by the investor's recognition of changes in the net assets of the investee. In addition, the portion of the investor's income in the profits and losses generated



by the investee must be included in the income for the fiscal year of the investor, according to the CPC 18 (R2) [IAS 28] – Investments in Associates and Joint Ventures.

Investments in equity interests in the companies BB Seguros Participações S.A. and BB Corretora de Seguros e Administradora de Bens S.A. are classified as investments in subsidiaries and valued using the equity method, and are consolidated.

Investments in equity interests in the companies BB MAPFRE Participações S.A., Brasilprev Seguros e Previdência S.A., Brasilcap Capitalização S.A., Brasildental Operadora de Planos Odontológicos S.A. and Ciclic Corretora de Seguros S.A. are valued using the equity method, whether classified as investments in associates or joint ventures.

In accordance with CPC 18 [IAS 28], the equity value of investees, for purposes of applying the equity method, will be recognized based on the balance sheet or verification balance prepared, on the same date, or within two months of lag. Due to operational issues, as of January 2023 the accounting recognition of the investment in Brasildental, through the equity method, is being carried out with a delay of one month. For the other companies, the dates coincide with the accounting closing date of the BB Seguridade Group.

In situations where the investees use different accounting practices in events and transactions of the same nature in similar circumstances, the necessary adjustments are carried out to make the interim financial statements of the investees suitable to the accounting practices adopted by the investor.

#### i) Provisions, Contingent Liabilities and Legal Obligations

The recognition, measurement and disclosure of contingent liabilities and legal obligations are carried out in accordance with the criteria defined in the CPC 25 [IAS 37] – Provisions Contingent Liabilities and Contingent Assets.

Provisions related to legal and administrative proceedings are recognized in the interim financial statements when, based on the analysis of legal advisors and the Management, the risk of loss of a legal or administrative action is deemed probable, with a probable outflow of funds for the settlement of obligations and when the amounts involved are measurable with sufficient certainty, being quantified upon the court summons/notification and reviewed monthly on an individual basis, thus considering the processes related to causes considered unusual or whose value is deemed relevant under the analysis of advisors, considering the intended compensation amount.

Contingent liabilities classified as possible losses are not recognized in accounting and are only disclosed in the explanatory notes, and those classified as remote do not require provision and disclosure.

Tax legal obligations are derived from tax obligations provided for by the legislation, irrespective of the probability of success of lawsuits in progress, and their amounts are fully recognized in the interim financial statements.

#### j) Taxes

Taxes are calculated based on the rates shown in the table below:

Taxes	Mar 31, 2024	Dec 31, 2023
Individual Income Tax (IRPJ) (1)	25%	25%
Social Contribution on Net Income (CSLL)	9%	9%
Contribution to PIS (Social Integration Program) / Pasep (Investment Program for Civil Servants)	1.65%	1.65%
Contribution to the Financing of the Social Security (COFINS)	7.60%	7.60%
Contribution to PIS / Pasep on income from financial investments	0.65%	0.65%
Contribution to the Financing of the Social Security (COFINS) on income from financial investments	4%	4%
Service Tax – ISS <sup>(2)</sup>	Up to 5%	Up to 5%

<sup>(1)</sup> Includes basic (15%) and additional (10%) rates


(2) Incident on the services provided by BB Corretora.

The deferred tax assets and deferred tax liabilities are constituted by the application of the current tax rates on their respective bases. For constitution, maintenance and write-off of deferred tax assets, the criteria established by the CPC 32 [IAS 12] – Income Taxes are observed, and they are supported by a realization capacity study.

### Tax reform

In December 2023, Constitutional Amendment No. 132/2023, also known as Consumption Tax Reform, was approved, which substantially changes the current form of taxation of goods and services, replacing current indirect taxes with the Tax on Added Value (VAT) in dual mode, comprising the Contribution on Goods and Services (CBS) and the Tax on Goods and Services (IBS), in addition to the creation of a selective tax (IS).

Through the aforementioned Constitutional Amendment, the general guidelines of the national tax system were defined. For the advancement of Tax Reform, it is necessary to discuss and approve complementary laws and standardize the matter.



Considering the current stage of the reform, which still lacks regulation, it is not possible to estimate its impacts. The Company continues to monitor the matter.

### k) Segment Disclosure

The CPC 22 [IFRS 8] – Operating Segments requires the disclosure of financial information of the entity's operating segments based on the internal disclosures that are used by the Management to allocate resources and to assess its financial and economic performance.

#### I) Interest on Net Equity and Dividends

Brazilian companies may assign a nominal interest expense, deductible for tax purposes, on their net equity. The value of the interest on the net equity is considered as a dividend and, when applicable, presented in these consolidated interim financial statements as a direct reduction in the stockholders' equity.

Under the current dividends policy, BB Seguridade distributes to shareholders, as mandatory dividends, a portion corresponding to at least 25% of the adjusted net profit with the deductions and increases provided for in Art. 202 of Law 6.404/76, which are recognized as a liability and deducted from the shareholders' equity when allocating the income for the year.

During the period, there was no recognition and payment of interest on shareholders' equity by BB Seguridade.

### m) Earning per share

The disclosure of the earnings per share is made in accordance with the criteria defined in the CPC 41 [IAS 33] – Earnings per Share – approved by the CVM Resolution 636/2010. The basic and diluted earnings per share of BB Seguridade was calculated by dividing the net profit attributable to the shareholders by the weighted average number of total common shares, excluding treasury shares. BB Seguridade has no option instruments, subscription bonus or their equivalents that provide for its holder the right to acquire shares. Thus, basic and diluted earnings per share are equivalents.

### n) Leases

The recognition, measurement and disclosure of leases are carried out in accordance with the criteria defined in the CPC 06 (R2) [IFRS 16] – Leases. BB Seguridade and its controlled companies do not have significant lease operations.

Leasing operations are present in insurance companies and health operators in which BB Seguridade holds shares, through its subsidiary BB Seguros.

The companies Brasilseg, Aliança do Brasil Seguros, Brasilprev and Brasilcap (from January 1, 2021); and Brasildental (from January 1, 2022) started to adopt CPC 06 (R2) [IFRS 16] – Leases, since then, there is no divergence of accounting practice related to the treatment of leases.

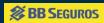
### o) Insurance Contracts

Recognition, measurement and disclosure of insurance contracts are carried out in accordance with the criteria defined in CPC 50 [IFRS 17] – Insurance Contracts. The insurance contract is defined by CPC 50 [IFRS 17] as an agreement between the insurer and the insured, in which the insurer accepts the risk of a possible financial loss or other adverse event that may affect the insured. In return, the policyholder pays a premium to the insurer.

The operational investees that commercialize insurance contracts apply the insurance contract grouping levels, by harvest, portfolio and groups. According to the characteristics of insurance contracts, the application of accounting models is divided into:

- BBA Building Block Approach (General Measurement Model): standard model for all insurance contracts based on future cash flow estimates segregated into three main components: i) Contractual Service Margin (CSM), which represents the profit that the insurer expects to generate with insurance contracts over time, to be realized over the term of the contract; ii) Present value of future cash flows, which represents the estimate of cash flows that the insurer expects to receive and pay in the future, adjusted for the time value of money and; iii) Non-financial risk adjustments which are estimates of risks associated with insurance contracts that cannot be measured using the time value of money, including risks related to events such as mortality, morbidity, claims and expenses.
- PAA Premium Allocation Approach: optional simplified model, indicated for short-term insurance contracts (coverage up to one year) or when the remaining coverage is not materially different from the value calculated in the BBA model.
- VFA Variable Fee Approach: model for treating insurance contracts with underlying return components.

When recognizing the BBA model, it is necessary to consider future cash flow estimates, as well as adjustments to present value and non-financial risks, in order to assess whether insurance contracts are in surplus or in deficit. If the future cash flow is positive, the contractual service margin is recognized in liabilities and is converted into revenue over the term of the



insurance contracts. However, if the cash flow is negative, insurance contracts are considered onerous, as they have a deficit contractual service margin, and the amounts must be accounted for immediately in income.

In the PAA model, based on the remaining coverage liability, similar to the current methodology of unearned premiums, liability amounts are recognized in income according to the period of effectiveness of the insurance contracts.

Estimates are part of the accounting recognition and measurement process, since uncertainty is an inherent characteristic of insurance contracts. According to CPC 23 [IAS 8] – Accounting Policies, Changes in Accounting Estimates and Errors, accounting estimates may require revision as the facts and/or circumstances in which they were made change, increase the level of experience and additional information becomes available. The effect of changing estimates must be recognized prospectively.

The estimates are periodically reviewed by the operational investees with the objective of verifying their adherence to the operations based on the greater experience verified with the behavior of the insurance contracts.

The individual companies BB Seguridade, BB Seguros and BB Corretora do not have operations that are within the scope of the insurance contract rule. However, the operating investees that sell insurance contracts – Brasilseg and Aliança do Brasil Seguros, controlled by the holding company BB MAPFRE, Brasilprev and Brasildental – are affected by the aforementioned accounting rules.

Brasilcap's products are not within the scope of CPC 50 [IFRS 17] and the impacts related to CPC 48 [IFRS 9] have already been recognized at BB Seguridade since 2018, through the harmonization of accounting practices.

The respective impacts on investee companies are presented in Note 07 – Investment.

#### p) Harmonization of accounting practices of CPC 50 [IFRS 17] and CPC 48 [IFRS 9]

Although CPC 50 [IFRS 17] has not yet been approved by SUSEP and ANS and CPC 48 [IFRS 9] has only been approved by SUSEP, effective from January 2024, the respective operational investees of BB Seguridade that sell insurance contracts and have financial instruments within the scope of the aforementioned standards must prepare their interim financial statements in the new standard, in order to comply with the accounting standards applicable to BB Seguridade.

In this sense, at the initial moment of adoption, the impacts on shareholders' equity and investments in equity interests were reflected in the financial statements of BB Seguridade and, later, the subsequent impacts through equity equivalence.

Despite the initial adoption of accounting standards by the operational investees that sell insurance contracts, in which the accounting effects occur through the harmonization of accounting practices, insurance companies and health plan operators are not yet adopting these standards and, therefore, there will be no impacts for the effects of regulatory requirements, determined by SUSEP and ANS.

Likewise, considering that the regulatory and corporate rules for insurance companies and health plan operators will not be affected by the aforementioned accounting standards, no impacts are expected on the distribution of dividends or on the capital management of such companies arising from the harmonization of its accounting practices to those of BB Seguridade and BB Seguros.


**IFRS 18 - Presentation and Disclosure in Financial Statements** - IFRS 18 is a new accounting standard, issued by the International Accounting Standards Board (IASB) on April 9, 2024. This standard aims to improve the communication of information in financial statements, with special focus on business performance, that is, on the income statement and the respective explanatory notes.

The main change in the new standard is the presentation structure of the income statement, in which there will basically be a segregation of results from operational, investment and financing activities, according to the companies' business model. In this sense, the standard aims to increase comparability, provide greater transparency to performance measures defined by management and promote a more useful grouping of this accounting information.

IFRS 18 will replace the IAS 1 standard - Presentation of Financial Statements, equivalent in Brazil to CPC 26 (R1). The adoption of the new standard is scheduled for January 1, 2027.

This standard has not yet been approved by the Comitê de Pronunciamentos Contábeis (CPC) and the Comissão de Valores Mobiliários (CVM). The impacts of adopting the new regulations are being assessed by the BB Seguros Group.

IFRS S1 - General requirements for disclosure of sustainability-related financial information and IFRS S2 - Climate-related disclosures - In June 2023, the International Sustainability Standards Board (ISSB) issued the first two sustainability reporting standards, with the aim of developing and issue a comprehensive global framework of sustainability reporting standards. IFRS S1 and IFRS S2 require the entity to disclose information about risks and opportunities related to sustainability and climate. IFRS S1 covers general requirements for reporting sustainability information, while IFRS S2 focuses on specific climate disclosures.



In Brazil, the Comitê Brasileiro de Pronunciamentos de Sustentabilidade (CBPS) promotes the adoption of these standards, standardizing reports and facilitating the analysis of organizations' financial performance and future strategy in relation to sustainability. In October 2023, the Comissão de Valores Mobiliários (CVM) published CVM Resolution No. 193, which provides for the preparation and disclosure of financial information reports related to sustainability, based on the international standard issued by the ISSB.

Publicly-held companies may adopt disclosure, on a voluntary basis, for the report relating to the 2024 financial year. From the 2026 fiscal year onwards, the report becomes mandatory for publicly-held companies, together with the annual financial statements. Sustainability financial statements must be presented in a consolidated form and separated from the financial statements.

The impacts of adopting the new regulations are being assessed by the BB Seguros Group.

## 4 - ACQUISITIONS, DISPOSALS AND CORPORATE RESTRUCTURINGS

### a) Broto S.A.

On October 28, 2022, Brasilseg, Banco do Brasil and BB Corretora signed, with the intervention and consent of MAPFRE Brasil Participações S.A., BB Seguros and Aliança do Brasil Seguros S.A., the Investment Agreement for the constitution of the company Broto.

The Broto's capital has the following distribution:

Shareholders		Stake (%)	
	Voting Shares	Preferred Shares	Total
BB		100	50
Brasilseg	100		50

As provided for in the corporate agreements, Brasilseg will be maintains access to the Broto digital platform for the sale of its insurance products, which is exclusively intermediated by BB Corretora, a company controlled by BB Seguridade.

From the implementation of the Precedent Conditions described in the Investment Agreement, related to obtaining the respective regulatory and legal approvals, the operation was consummated on January 4, 2023, from which the following acts were practiced:

- a. formalization of the Shareholders' Agreement and the Operating Agreements for the sale of products at Broto. The first one was signed between Broto and BB, for the distribution of banking and financial products, and the second one was signed between Broto, Brasilseg, ABS and BB Corretora for the distribution of insurance products;
- b. Broto's First General Meeting, with the signature of the respective minutes and the respective share subscription forms; deliberation of the Bylaws; subscription and payment of share capital; and election of its Executive Board.

The corporate documents provide for the granting, by Brasilseg, of a purchase option to BB - not yet exercised - over all of its shares in Broto, exercisable upon payment of the entire amount contributed by the Insurance Company to Broto, restated by the CDI rate accumulated in the period, within a period of up to 12 months, counted from the date of signature of the Shareholders' Agreement, extendable for an equal period. Through the formalization of the Extension Agreement signed between the parties on December 22, 2023, the deadline for exercising the purchase option was extended until January 4, 2025.


### **5 – RISK MANAGEMENT**

The risk management at BB Seguridade follows the guidelines established in its Capital, Risk, Internal Controls and Compliance Management Policy, approved by the Board of Directors, and disclosed to the market through the investors' relations website.

The Company understands that its risk exposure originates from its interests, and therefore the Capital, Risk, Internal Controls and Compliance Management Policy contemplates two risk management dimensions: risk management (risks arising from the operations of BB Seguridade and its subsidiaries) and risk governance (risks arising from associates/joint ventures).

By means of its Risk Appetite Statement, approved by the Board of Directors, the Company defines the maximum levels of risks that it accepts to incur in the fulfillment of its objectives.

The risk management process at BB Seguridade is based on the international framework of ISO 31000:2018 and comprises the steps of setting the context, identifying, analysis, evaluating and treating risks. Transversal to each step of risk management, there are consultations with interested parties, monitoring, and critical analysis, which help in continuous improvement. This process is internally documented in the Group's Risk Management, Internal Controls and Compliance Model.



BB Seguridade's risk management is integrated into the corporate strategy, from the preparation of planning, as well as during the execution of the strategy, scenario analysis and decision-making support at all levels of the Company.

The Company has the Superintendence of Risk Management and Capital and the Superintendence of Internal Controls Management and Integrity. The first is responsible for providing fundamentals and support for the execution of the risk management process; the second is responsible for internal controls, compliance, and the Integrity Program. Both also act in the governance of risks and controls, respectively, in the companies in which BB Seguridade holds interests. For this to work properly, the areas are segregated from the business and Internal Audit areas.

## a) Risk management at BB Seguridade and its subsidiaries

The risk management framework adopted by BB Seguridade, as defined in its Risk Management, Internal Control and Compliance Policy, is structured based on a three-line model: in the first line, the process managers (risk owners) are responsible for implementing preventive and corrective actions that mitigate the weaknesses identified in the processes and control deficiencies; in the second line, the Superintendence of Risk Management and Capital and the Superintendence of Internal Controls Management and Integrity assist and monitor the risk owner in managing risks and internal controls in order to adjust them to the Group's risk appetite; and in the third line, the Internal Audit works independently, by providing to governance bodies assessments on the risk management and internal control effectiveness.

The risk management mechanisms and tools also include, among others: segregation of duties; joint decisions; Information Security and Cybernetics Policy, Preventing and Combating Money Laundering and Terrorist Financing Policy, in line with Circular Susep 612/2020 and subsequent amendments; Preventing and Combating Corruption Policy, Code of Ethics and Conduct and an Integrity Program in line with Law 12,846/2013 (Anti-Corruption Law) and the Decree 11,129/2022 (documents disclosed internally and also to the market, available at the investors relations website); internal risk management, internal controls and compliance regulations, in addition to internal communication program on risk management, internal controls and compliance, continuously promoting the adaptation of the entire Group to these subjects.

The Executive Board is supported by the Continuity and Crisis Management Committee, which advises on the assessment and mitigation of risks of discontinuity, incidents, or crises.

BB Seguridade's governance structure also comprises the Risk and Capital Committee, a statutory agency to advise the Board of Directors, which is responsible, among other things, for assessing and monitoring the Group's risk exposures.

The Audit Committee, a statutory agency, is responsible, among other things, for sharing, with the Board of Directors, the risks, weaknesses, or concerns that may have a significant impact on the Company's financial conditions and business.

Information related to risk management and internal controls is periodically reported to the Collegiate Board of Directors, the Administrative Council, and the Fiscal Council.

### a.1) Risks associated with investments in financial assets


The Group has a Financial Investment Policy, approved by the Board of Directors and applicable to all companies of the Group, that sets out the criteria relating to the nature, term, and acceptable risks of the financial investments. The current policy allows the investment only in federal government bonds, repurchase agreement guaranteed by federal government bonds and extra-market investment funds.

The investments in financial assets of BB Seguridade and its subsidiaries, classified as cash equivalents, are concentrated on repurchase agreements backed by Federal Government Bonds (Note 15). Other investments in financial assets classified as financial instruments are invested in fixed-income long-term mutual fund and federal government bonds (Note 16).

### a.2) Market Risk

Market risk is defined as the possibility of negative impacts resulting from fluctuation in the market values of positions in financial instruments held by the Group. At BB Seguridade and its subsidiaries, the exposure to this risk arises from the investment portfolio in financial assets. According to the latest Relevant Risks Inventory and considering the Financial Investment Policy and current portfolio, the risk is not considered relevant.

The market risk is managed based in the Financial Investment Policy, that defines which assets may comprise the portfolio and the VaR (Value at Risk) limit, calculated for 21 business days, with the portfolio volatility estimated using the exponentially weighted moving average (EWMA) and 95% confidence level. The indicator is monitored by the Finance and Investment Committee and by the Executive Board.



#### Market risk exposure in investments in financial assets

							R\$ th	nousand
			Impact in the	portfolio				
	Parent Company					Consolic	dated	
	Mar 31, 2024	%	Dec 31, 2023	%	Mar 31, 2024	%	Dec 31, 2023	%
Value at Risk (VaR)	1	0.00	6	0.00	242	0.00	408	0.01

#### Sensitivity analysis on market risk factors

On March 31, 2024, there were no derivative instruments in the Group's portfolio, which was entirely composed of post-fixed financial instruments linked to Selic rate. Based on the studies carried out, there is no relevant exposure to market risk factors.

#### a.3) Credit Risk

The credit risk is defined by the Group as the possibility of negative impacts associated to the non-fulfillment, by a borrower or a counterparty, of its corresponding financial obligations according to negotiated terms, and/or to the devaluation of receivables due to a drop in the borrower's or counterparty's risk rating. At BB Seguridade and its subsidiaries BB Seguros and BB Corretora, the exposure to this risk arises from the investment portfolio in financial assets, which is composed of Bonds issued by private counterparties. However, currently, the portfolio does not include securities issued by private counterparties. Therefore, exposure to this risk is not relevant.

The credit risk arising from the payment of brokerage for products sold by BB Corretora is considered duly mitigated due to the nature of the Group's operation, since most of the business takes place through the Banco do Brasil channel, whose brokerage is transferred automatically.

### Credit risk exposure in investments in financial assets

							R\$	thousand
Fig (1)		Pare	nt			Consoli	dated	
Financial Assets (1)	Mar 31, 2024	%	Dec 31, 2023	%	Mar 31, 2024	%	Dec 31, 2023	%
Federal Government Bonds	309,872	100.00	644,606	100.00	3,468,529	68.05	4,747,084	74.95
Financial Treasury Bills					1,628,392	31.95	1,586,371	25.05
Total	309,872	100.00	644,606	100.00	5,096,921	100.00	6,333,455	100.00

<sup>(1)</sup> Does not include the amount invested in Equity Investment Funds (FIP), with a total amount of R\$ 25,601 thousand on Mar 31, 2024 (R\$ 21,020 on Dec 31, 2023).

## a.4) Liquidity Risk and capital management

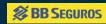
Liquidity risk is defined by the Group as the possibility of negative impacts due to the lack of resources to honor its obligations due to the mismatch between assets and liabilities.

BB Seguridade and its subsidiaries maintain assets with a high degree of conversion in cash to cover liabilities and other expected allocations to short term. The parameters used are defined by the Financial Investment Policy and the Capital Plan.

The Capital Plan, prepared for a minimum three-year horizon, presents the projected financial flows from the operational activity, such as compensation from commissions, equity interests, expenses inherent to the Group's activities and those resulting from strategic movements, such as allocation of funds to equity interests, strategic investments, divestitures and disposals and considers the maintenance of a liquidity margin in order to keep the financial balance in case of unpredictable events

The BB Seguridade and its subsidiaries main liabilities refer to administrative costs, payment of taxes and dividends, as presented below.

					R\$ thousand
			Parent		
Limite Biolo		Mar 3	1, 2024	Dec	31, 2023
Liquidy Risk	Note	Up to 1 year	More than 1 year	Up to 1 year	More than 1 year
ASSETS					
Cash and cash equivalents	[15]	310,326		645,070	
Financial assets at fair value through profit	[16.a]		25,601	-	21,020
Dividends/interest on equity receivable	[17]			2,362,126	
LIABILLITIES					
Corporate and statutory obligations	[21]	306		2,455,309	
Current tax liabilities	[12.g]	1,741		689	
Other liabilities	[24]	64,848		13,488	



					R\$ thousand
			Consolidated		
Limida, Diel-		Mar 31,	2024	Dec	31, 2023
Liquidity Risk	Note	Up to 1 year	More than 1 year	Up to 1 year	More than 1 year
ASSETS					
Cash and cash equivalents	[15]	3,472,109		4,752,742	
Financial assets at fair value through profit	[16.a]		1,653,993		1,607,391
Commissions receivable	[18]	1,149,333	1,198,016	1,128,077	1,046,897
Dividends/interest on equity receivable	[17]			444	
LIABILITIES					
Corporate and statutory obligations	[21]	306		2,455,309	
Current tax liabilities	[12.g]	332,296		950,663	
Unearned commissions	[23]	2,191,412	2,899,267	1,952,798	2,735,359
Other liabilities	[24]	145,869		103,447	

<sup>(1)</sup> Unearned commissions refer to brokerage revenues to be recognized over the course of the insurance contracts, and such revenues will be realized over the term of these operations, and whose corresponding amounts are received, in large part, before that date. Therefore, in general, commissions to be appropriated do not represent amounts to be disbursed and, consequently, do not generate relevant impacts on the company's liquidity.

#### b) Risk Governance applied to Affiliated Companies

BB Seguridade's affiliated companies maintain their own risk management structures compatible with the nature and complexity of their businesses, being regulated by the Superintendence of Private Insurance (Susep), in accordance with the requirements established in CNSP Resolutions 416/2021 and 432/2021 and subsequent amendments and Susep Circular 648/2021 and subsequent amendments. For companies regulated by the National Supplementary Health Agency (ANS), Normative Resolution 518/2022 provides for the adoption of minimum corporate governance practices, with an emphasis on internal controls and risk management, for the purposes of solvency of health care plans operators.

CNSP Resolution No. 416/2021 and subsequent amendments informs about the integration of the Internal Controls System to the Risk Management Structure of investments, with the obligation to have a statutory Director responsible for internal controls and compliance, in addition to the need for specific policies on managed risks, and a statutory risk committee with the presence of independent members.

Circular Susep 666/2022 provides for sustainability requirements, to be observed by insurance companies, open private pension entities (EAPCs), capitalization companies and local reinsurers.

Based on the results of the work carried out by the investees, BB Seguridade continuously monitors and assesses the levels of risk exposure, acting, via governance, to ensure the adoption of the best risk management practices in its investees.

# b.1) Liquidity, solvency, and capital management

In the capital management of affiliated companies supervised by Susep, the main indicator used is the Minimum Required Capital (CMR), which represents the total capital that a company must maintain, at any time, to operate, and aims to guarantee the risks inherent to its operations, as regulated by CNSP Resolution 432/2021 and subsequent amendments.


CMR is composed of portions relating to underwriting, credit, operational and market risks, and the solvency capital requirement adequacy is measured using the Adjusted Net Equity (PLA) of the entity, which must be equal to or above the calculated CMR.

CNSP Resolution 432/2021 and subsequent amendments establishes technical provisions calculation models and requires additional liquid assets to maintain the company's liquidity. In addition, it contains criteria for the preparation of solvency and liquidity regularization plans in cases of regulatory non-compliance. It is important to highlight that the investees, according to guidelines defined by the Group, do not have an appetite for the risk of non-compliance with regulatory solvency.

For companies regulated by the National Agency of Supplementary Health (ANS), there are rules for recognition of technical reserves, PLA criteria and Solvency Margin criteria according to Regulatory Resolution 569/2022.

For investments, where minimum capital is required, there is a search for maintaining additional capital to the regulatory one, to minimize the chances of non-compliance with the required amounts and in line with the risk appetite defined by their Board of Directors.

On March 31, 2024, considering the data provided by each investee, all companies in which BB Seguridade holds interests and that are subject to regulatory capital requirements, had sufficient capital, solvency, and coverage of technical provisions, in accordance with current legislation applicable.



#### 6 - SEGMENT INFORMATION

The information by segment has been prepared considering the criteria used by Management to evaluate the performance, in decisions made regarding the allocation of funds for investment and other purposes, considering the regulatory environment and the similarities between goods and services,

BB Seguridade Group's operations are basically divided into two segments: i) insurance (risk and accumulation businesses), which includes insurance operations, pension plans, capitalization and health; and ii) brokerage (distribution business).

#### a) Insurance

In this segment, the results from the offer of products and services related mainly to life, property, rural, special and financial risks, transportation, hulls, housing and personal insurance, supplementary pension plans, dental plans and capitalization plans are recorded.

The profit or loss from this segment derives mainly from revenues from insurance premiums, contributions to private pension plans, contributions to dental plans, capitalization bonds and investments in securities, less sales expenses, technical reserves and expenses related to claims,

The accounting record of these results is made through the equity method of investments in equity interests. Explanatory note 7 - Investments in Associates contains the description of Investments in Shareholdings, by Segment / Business Area.


### b) Brokerage

In this segment, products and services offered are related to brokerage and management, fulfillment, promotion and facilitation of casualty, life and capitalization insurance, pension plans and dental plans, it includes the balances of BB Corretora and its investee Ciclic.

## c) Income Statement by Segment

R\$	thousan	d
-----	---------	---

	1st Quarter 2024						
	Insurance	Brokerage	Intersegment transactions	Total			
Operating Income	3,234,326	1,191,608	(2,016,237)	2,409,697			
Equity income	3,234,326	891	(2,016,237)	1,218,980			
Commissions income		1,190,717		1,190,717			
Cost of Services Provided	-	(46,016)	-	(46,016)			
Gross Profit	3,234,326	1,145,592	(2,016,237)	2,363,681			
Other Income and Expenses	(8,279)	(35,780)	-	(44,059)			
Personnel expenses	(5,092)	(16,047)		(21,139)			
Adminstrative expenses	(1,288)	(11,731)		(13,019)			
Tax expenses	(3,616)	(5,495)		(9,111)			
Other	1,717	(2,507)		(790)			
Income Before Financial Revenue and Expenses	3,226,047	1,109,812	(2,016,237)	2,319,622			
Financial Result	24,851	91,569	-	116,420			
Financial revenue	73,905	116,421	(33,904)	156,422			
Financial expenses	(49,054)	(24,852)	33,904	(40,002)			
Income Before Taxes and Equities	3,250,898	1,201,381	(2,016,237)	2,436,042			
Income Tax and Social Contribution	(4,876)	(408,121)	-	(412,997)			
Net Income	3,246,022	793,260	(2,016,237)	2,023,045			



	1 <sup>st</sup> Quarter 2023						
	Insurance	Brokerage	Intersegment transactions	Total			
Operating Income	2,966,663	1,068,305	(1,838,891)	2,196,077			
Equity income	2,966,663	38	(1,838,891)	1,127,810			
Commissions income		1,068,267		1,068,267			
Cost of Services Provided	_	(50,722)	_	(50,722)			
Gross Profit	2,966,663	1,017,583	(1,838,891)	2,145,355			
Other Income and Expenses	(10,859)	(28,655)	_	(39,514)			
Personnel expenses	(5,893)	(13,669)		(19,562)			
Adminstrative expenses	(1,222)	(7,807)		(9,029)			
Tax expenses	(6,672)	(5,435)		(12,106)			
Other	2,927	(1,744)		1,183			
Income Before Financial Revenue and Expenses	2,955,804	988,928	(1,838,891)	2,105,841			
Financial Result	12,861	83,337	_	96,198			
Financial revenue	137,853	115,425	(77,483)	175,795			
Financial expenses	(124,991)	(32,088)	77,483	(79,596)			
Income Before Taxes and Equities	2,968,665	1,072,265	(1,838,891)	2,202,039			
Income Tax and Social Contribution	(1,748)	(364,554)		(366,302)			
Net Income	2,966,917	707,711	(1,838,890)	1,835,738			


# d) Balance sheet by segment

## R\$ thousand

	Mar 31, 2024					
	Insurance	Brokerage	Intersegment transactions	Total		
Current assets	1,406,418	3,249,310	(9,043)	4,646,685		
Non-current assets	21,688,215	3,090,397	(11,574,590)	13,204,022		
Total assets	23,094,633	6,339,707	(11,583,633)	17,850,707		
Current liabilities	69,739	2,626,957	(9,043)	2,687,653		
Non-current liabilities	229,358	2,913,370		3,142,728		
Equity	22,795,536	799,380	(11,574,590)	12,020,326		
Total liabilities and equity	23,094,633	6,339,707	(11,583,633)	17,850,707		

# R\$ thousand

		Dec 31, 2023					
	Insurance	Brokerage	Intersegment transactions	Total			
Current assets	3,849,616	4,456,686	(2,372,544)	5,933,758			
Non-current assets	18,579,558	2,887,911	(9,128,605)	12,338,864			
Total assets	22,429,174	7,344,597	(11,501,149)	18,272,622			
Current liabilities	3,260,784	4,589,865	(2,372,543)	5,478,106			
Non-current liabilities	229,174	2,748,860		2,978,034			
Equity	18,939,216	5,872	(9,128,606)	9,816,482			
Total liabilities and equity	22,429,174	7,344,597	(11,501,149)	18,272,622			




## 7 - INVESTMENTS IN ASSOCIATES

# a) Description of Investments in Equity Holdings, by business segment

Segment	Line of	Company Description		Original Acconting		6 of total sha 2024 and De	are on ec 31, 2023 <sup>(1)</sup>
Segment	business	Company	Boomphon	Practice	ON	PN	Total
		BB Seguros Participações S.A. (BB Seguros)	Holding of companies operating in the insurance, open pension, capitalization and dental plans sectors, in addition to business intermediation services in general.	BRGAAP	100.00		100.00
		BB MAPFRE Participações S.A. (BB Mapfre)	Holding of companies operating in the insurance and business intermediation services sector in general	BRGAAP	49.99	100.00	74.99
	Insurance - Life, housing, rural and	Brasilseg Companhia de Seguros S.A. (Brasilseg)	Expertise in personal insurance, rural insurance and housing insurance.	SUSEPGAAP	49.99	100.00	74.99
0	property	Aliança do Brasil Seguros S.A. (Aliança do Brasil)	Expertise in insurance in the damage and rural insurance sectors.	SUSEPGAAP	49.99	100.00	74.99
Security		Broto S.A.	Intermediation and agency services and business in general.	BRGAAP	74,99		37,50
	Capitalization	Brasilcap Capitalização S.A. (Brasilcap)	Establishment and marketing of capitalization plans, as well as other products and services offered to capitalization companies.	SUSEPGAAP	49.99	86.43	66.77
	Private Pension	Brasilprev Seguros e Previdência S.A. (Brasilprev)	Sale of life insurance with survival coverage and pension, personal and individual life benefit plans.	SUSEPGAAP	49.99	100.00	74.99
	Health	Brasildental Operadora de Planos Odontológicos S.A. (Brasildental)	It sells dental plans.	ANSGAAP	49.99	100.00	74.99
Brokerage		BB Corretora de Seguros e Adm. de Bens S.A. (BB Corretora)	Insurance brokerage, capitalization plans, open supplementary pension plans and asset management.	BRGAAP	100.00		100.00
		Ciclic Corretora de Seguros S.A. (Ciclic)	Insurance brokerage, capitalization plans, open supplementary pension plans and incentives for the sale of products on a digital channel.	BRGAAP	49.99	100.00	74.99

<sup>(1)</sup> There was no change in the participation percentages of Investments in Shareholdings.

The investees are valued using the equity method and there is no indication of operating discontinuity nor do they have shares regularly traded on stock exchanges.



## b) Equity interests valued using the equity method

		R\$ thousand		
	Parent			
_	BB Seguros	BB Corretora		
Balance on Mar 31, 2024				
Capital	4,210,872	1,000		
Stockholders' equity	10,814,247	799,380		
Balance on Dec 31, 2023				
Capital	4,210,872	1,000		
'Stockholders' equity	9,122,733	5,872		


			R\$ thousand
	BB Seguros	BB Corretora	Total
Moviments in 01,01 to 03,31,2024			
Book Balance on Dec 31, 2023	9,122,733	5,872	9,128,605
Other comprehensive income - Financial Instruments	681,277		681,277
Other comprehensive income - CPC 50	(212,738)		(212,738)
Other comprehensive income		246	246
Equity Income	1,222,975	793,262	2,016,237
Book Balance on Mar 31, 2024	10,814,247	799,380	11,613,627
Equity Income			
1 st Quarter 2024	1,222,975	793,262	2,016,237
1 st Quarter 2023	1,128,401	707,711	1,836,112

					R\$ thousand	
		Consolidated				
	BB MAPFRE	Brasilprev	Brasilcap	Brasildental	Ciclic	
Balance on Mar 31, 2024						
Capital	1,469,848	3,529,257	354,398	9,500	61,133	
Stockholders' equity	3,407,130	8,494,883	650,999	19,524	7,150	
Balance on Dec 31, 2023						
Capital	1,469,848	3,529,257	354,398	9,500	61,133	
Stockholders' equity	3,358,785	7,612,425	766,220	20,005	6,033	

						R\$ thousand
			Cons	olidated		
	BB MAPFRE	Brasilprev	Brasilcap	Brasildental	Ciclic	Total
Moviments in 01.01 to 03.31.2024						
Book Balance on Dec 31, 2023	2,998,631	5,695,326	622,336	11,255	4,359	9,331,907
Dividends	(728,153)	(209,986)	(127,653)	(4,875)		(1,070,667)
Other comprehensive income - Financial Instruments	1,490	676,289	3,498		-	681,277
Other comprehensive income - CPC 50	(4,269)	(208,450)		(19)		(212,738)
Other comprehensive income					246	246
Equity Income	763,139	404,317	47,225	3,408	891	1,218,980
Book Balance on Mar 31, 2024	3,030,838	6,357,496	545,406	9,769	5,496	9,949,005
Equity Income						
1 st Quarter 2024	763,139	404,317	47,225	3,408	891	1,218,980
1 st Quarter 2023	614,220	465,684	41,855	3,234	38	1,125,031

The values of the equity of investees BB MAPFRE, Brasilprev, Brasilcap, Brasildental and Ciclic presented in the previous table are not proportional to the percentage of equity interest held by BB Seguridade, that is, they represent the total balance of the equity of the respective companies.

The book balance, on March 31, 2024, of the investment in BB MAPFRE of R\$ 3,030,838 thousand, includes intangible assets defined in the net amortization amount of R\$ 136,829 thousand (R\$ 140,874 thousand on 12,31,2023), with the amortization amount of R\$ 4,045 thousand in the 1st Quarter 2024 (R\$ 3,851 thousand in the 1st Quarter 2023) and intangible assets with an indefinite useful life in the amount of R\$ 339,004 thousand resulting from the partnership agreement with Grupo MAPFRE.



The accounting balance on March 31, 2024, of the investment in Brasilprev, of R\$ 6,357,496 thousand, includes R\$ 13,240 thousand of unrealized results from the sale of Mapfre Nossa Caixa Vida e Previdência (MNCVP).

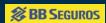
The book balance on March 31, 2024, of the investment in Brasilcap of R\$ 545,406 thousand, includes the goodwill of R\$ 110,749 thousand, in the acquisition of equity interest in the company Sulacap by BB Seguros, which occurred on 07,22,2011.

Due to operational issues, from January 2023 the accounting recognition of the investment in Brasildental, through equity equivalence, is being carried out with a delay of one month, as provided for in CPC 18 [IAS 28], According to the aforementioned standard, the recognition of investment using the equity method must be carried out based on the balance sheet or verification balance drawn up on the same date or up to two months out of date.

Despite the delay in the accounting recognition of the investment in Brasildental, the dividends received in the 1<sup>st</sup> Quarter of 2024 in the amount of R\$ 4,875 thousand were received in March 2024 and are already reflected in the investment balance.

BB MAPFRE adopts BRGAAP in its accounting information, Therefore, it makes the necessary adjustments to standardize the practices adopted by its subsidiaries, Brasilseg and Aliança do Brasil, which adopt the accounting standards defined by SUSEP (SUSEPGAAP).

R\$ 2,396,030 thousand in dividends were received from investments in equity interests valued using the equity method in 1st Quarter of 2024 (R\$ 3,760,838 thousand in the 1st Quarter 2023) by the Controller and R\$ 1,071,111 thousand of dividends in the 1st Quarter of 2024 (R\$ 934,500 thousand in the 1st Quarter of 2023) by Consolidated.



## c) Summary financial information on Investments in Equity Holdings

The amounts presented below refer to the financial statements of the investees with accounting practices in the international standard (IFRS).

## c.1) BB MAPFRE Participações, Brasilseg and Aliança do Brasil Seguros

## c.1.1) BB MAPFRE Participações S.A. (BB MAPFRE)


## **Income Statement Information**

		R\$ thousand
	1 st Quarter 2024	1 st Quarter 2023
Equity income	1,023,129	824,209
Financial result	273	340
Financial income	273	340
Other income and expenses	(378)	(345)
Income before taxes	1,023,024	824,204
Taxes	25	1
Net income	1,023,049	824,205
Other comprehensive results	(3,704)	13,063
Comprehensive income	1,019,345	837,268
Attributable to BB Seguridade	767,184	618,071
Amortization of intangible assets (1)	(4,045)	(3,851)
Equity income	763,139	614,220

<sup>(1)</sup> Arising from the partnership agreement with MAPFRE.

The impacts of adopting CPC 50 [IFRS 17] and CPC 48 [IFRS 9] on net income and comprehensive income, for comparability purposes, are shown in the following table:

		R\$ thousand
	1 st Quarter 2024	1 st Quarter 2023
Net income - BRGAAP and IFRS	1,023,049	824,205
Net income - SUSEPGAAP	1,016,983	910,079
Comprehensive income - BRGAAP and IFRS	1,019,345	837,268
Comprehensive income - SUSEPGAAP	1,018,970	931,489



#### **Balance Sheet Information**

		R\$ thousand
	Mar 31, 2024	Dec 31, 20223
Current Assets	11,817	11,864
Cash and cash equivalents	380	18
Receivables	425	438
Financial Instruments	9,857	9,906
Current tax asset	1,120	1,361
Other assets	35	141
Non-current assets	3,395,516	3,347,092
Deferred tax asset	281	282
Investments in associates	3,395,235	3,346,810
Total Assets	3,407,333	3,358,956
Current Liabilities	202	171
Amounts payable	62	4
Current tax liability	140	167
Equity	3,407,131	3,358,785
Capital and reserves	2,403,202	3,374,202
Retained earnings	1,023,049	
Other comprehensive results	(19,120)	(15,417)
Liabilities and Equity	3,407,333	3,358,956
Attributable to BB Seguridade	2,555,006	2,518,753
Intangible (1)	475,832	479,878
Investment balance	3,030,838	2,998,631

<sup>(1)</sup> Includes in the book value of the investment, intangible assets with a defined useful life in the amount net of amortizations of R\$ 136,829 thousand (R\$ 140,874 thousand on Dec 31, 2023) and intangible assets with an indefinite useful life in the amount of R\$ 339,004 thousand arising from of the partnership agreement with the MAPFRE Group.

The impacts of adopting CPC 50 [IFRS 17] and CPC 48 [IFRS 9] on Shareholders' Equity, for comparability purposes, are shown in the following table:

		R\$ thousand
	Mar 31, 2024	Dec 31, 2023
Equity - BRGAAP and IFRS	3,407,131	3,358,785
Equity - SUSEPGAAP	3,378,504	3,330,534



# c.1.2) Brasilseg Companhia de Seguros S.A. (Brasilseg)

## **Income Statement Information**

		R\$ thousand
	1 st Quarter 2024	1 st Quarter 2023
Result of insurance contracts	3,774,942	3,530,801
Result of contracts BBA (1)	697,196	608,593
Result of contracts PAA (1)	3,077,746	2,922,208
Insurance expenses	(2,333,952)	(2,360,315)
Insurance margin	1,440,990	1,170,486
Financial result	109,983	152,626
Financial income	235,599	249,073
Financial expenses	(125,616)	(96,447)
Non-Attributable Expenses	(216,095)	(224,225)
Other income and expenses	(3,053)	(1,840)
Income before taxes	1,331,824	1,097,047
Taxes	(310,795)	(269,627)
Shares on the result	(5,933)	(3,925)
Net income	1,015,096	823,496
Other comprehensive results	(3,547)	13,012
Comprehensive income	1,011,549	836,508

<sup>(1)</sup> BBA - Building Block Approach and PAA - Premium Allocation Approach.

The impacts of adopting CPC 50 [IFRS 17] and CPC 48 [IFRS 9] on net income and comprehensive income, for comparability purposes, are shown in the following table:

		R\$ thousand
	1 st Quarter 2024	1 st Quarter 2023
Net income - BRGAAP and IFRS	1,015,096	823,496
Net income - SUSEPGAAP	1,012,660	907,993
Comprehensive income - BRGAAP and IFRS	1,011,549	836,508
Comprehensive income - SUSEPGAAP	1,014,803	929,352



## **Balance Sheet Information**

		R\$ thousand
	Mar 31, 2024	Dec 31, 20223
Current Assets	10,544,738	10,230,237
Cash and cash equivalents	1,477	1,656
Receivables	285,490	317,733
Financial Instruments	8,804,354	8,473,935
Insurance contracts	1,344,231	1,349,821
Current tax asset	79,075	75,734
Other assets	30,111	11,358
Non-current assets	2,552,413	3,219,328
Financial Instruments	510,652	1,384,199
Insurance and reinsurance contracts	197,780	
Deferred tax asset	280,033	264,480
Fixed and intangible	503,342	497,723
Investments in associates	18,874	21,302
Other assets	1,041,732	1,051,624
Total Assets	13,097,151	13,449,565
Current Liabilities	6,859,800	6,856,065
Amounts payable	188,666	232,346
Current tax liability	265,933	777,120
Insurance and Reinsurance Contracts	6,383,827	5,825,192
Other liabilities	21,374	21,407
Non-Current Liabilities	3,479,907	3,876,605
Insurance contract	2,457,112	2,820,963
Other liabilities	1,022,795	1,055,642
Equity	2,757,444	2,716,895
Capital and reserves	1,761,395	2,732,395
Retained earnings	1,015,096	
Other comprehensive results	(19,047)	(15,500)
Liabilities and Equity	13,097,151	13,449,565

The impacts of adopting CPC 50 [IFRS 17] and CPC 48 [IFRS 9] on Shareholders' Equity, for comparability purposes, are shown in the following table:

		R\$ thousand
	Mar 31, 2024	Dec 31, 2023
Equity - BRGAAP and IFRS	2,757,444	2,716,895
Equity - SUSEPGAAP	2,723,766	2,679,962



# c.1.3) Aliança do Brasil Seguros S.A. (Aliança do Brasil)

## **Income Statement Information**

		R\$ thousand
	1 st Quarter 2024	1 st Quarter 2023
Result of insurance contracts	305,971	285,383
Result of contracts PAA (1)	305,971	285,383
Insurance expenses	(279,154)	(276,599)
Insurance margin	26,817	8,784
Financial result	11,501	15,413
Financial income	14,174	15,233
Financial expenses	(2,673)	180
Non-attributable expenses	(25,508)	(22,421)
Other income and expenses	(65)	
Income before taxes	12,745	1,776
Taxes	(4,008)	(1,288)
Shares on the result	(704)	224
Net income	8,033	712
Other comprehensive results	(157)	51
Comprehensive income	7,876	763

<sup>(1)</sup> PAA - Premium Allocation Approach.

The impacts of adopting CPC 50 [IFRS 17] and CPC 48 [IFRS 9] on net income and comprehensive income, for comparability purposes, are shown in the following table:

		R\$ thousand
	1 st Quarter 2024	1 st Quarter 2023
Net income - BRGAAP and IFRS	8,033	712
Net income – SUSEPGAAP	4,404	2,089
Comprehensive income - BRGAAP and IFRS	7,876	763
Comprehensive income - SUSEPGAAP	4,247	2,141



## **Balance Sheet Information**

		R\$ thousand
	Mar 31, 2024	Dec 31, 2023
Current Assets	627,191	658,619
Cash and cash equivalentes	5,407	4,043
Receivables	16,289	13,566
Financial Instruments	524,203	513,218
Insurance contracts	69,542	116,875
Current tax asset	10,317	10,790
Other assets	1,433	127
Non-current assets	128,963	101,705
Financial Instruments	8,692	8,479
Insurance and reinsurance contracts	26,181	
Deferred tax asset	21,390	19,334
Fixed and intangible	15,345	15,058
Investments in associates	343	343
Other assets	57,012	58,491
Total Assets	756,154	760,324
Current Liabilities	313,724	448,605
Amounts payable	15,593	23,288
Current tax liability	8,587	984
Insurance and Reinsurance Contracts	287,795	422,206
Other liabilities	1,749	2,127
Non-Current Liabilities	169,714	46,879
Deferred tax liability		56
Insurance and Reinsurance Contracts	123,768	
Other liabilities	45,946	46,823
Equity	272,716	264,840
Capital and reserves	264,756	264,756
Accumulated losses	8,033	
Other comprehensive results	(73)	84
Liabilities and Equity	756,154	760,324

The impacts of adopting CPC 50 [IFRS 17] and CPC 48 [IFRS 9] on Shareholders' Equity, for comparability purposes, are shown in the following table:

		R\$ thousand
	Mar 31, 2024	Dec 31, 2023
Equity - BRGAAP and IFRS	272,716	264,840
Equity - SUSEPGAAP	277,768	273,522



# c.2) Brasilprev Seguros e Previdência S.A. (Brasilprev)


## **Income Statement Information**

		R\$ thousand
	1 st Quarter 2024	1 st Quarter 2023
Result of insurance contracts	1,044,789	918,544
Result of contracts BBA (1)	187,041	148,424
Result of contracts VFA (1)	857,748	770,120
Insurance expenses	(113,212)	(124,115)
Reinsurance Result	(163)	186
Revenue from Reinsurance contracts	47	38
Reinsurance Contract Expenses	(210)	148
Insurance margin	931,414	794,615
Financial result	(2,844)	270,175
Financial income	8,979,056	10,235,020
Financial expenses	(8,981,900)	(9,964,845)
Non-attributable expenses	(20,258)	(17,052)
Other income and expenses	(76)	18
Income before taxes	908,235	1,047,755
Taxes	(364,337)	(425,792)
Shares on the result	(5,267)	(1,009)
Net income	538,631	620,954
Other comprehensive results	623,827	219,563
Comprehensive income	1,162,458	840,517
Attributable to BB Seguridade	403,946	465,684
Adjustment (2)	371	
Equity income	404,317	465,684

The impacts of adopting CPC 50 [IFRS 17] and CPC 48 [IFRS 9] on net income and comprehensive income, for comparability purposes, are shown in the following table:

		R\$ thousand
	1 st Quarter 2024	1 st Quarter 2023
Net income - BRGAAP and IFRS	538,631	620,954
Net income - SUSEPGAAP	305,426	438,346
Comprehensive income - BRGAAP and IFRS	1,162,458	840,517
Comprehensive income - SUSEPGAAP	1,207,206	440,239

BBA - Building Block Approach and VFA - Variable Fee Approach.
 Recognition of unrealized results of Mapfre Nossa Caixa Vida e Previdência (MNCVP).



## **Balance Sheet Information**

		R\$ thousand
	Mar 31, 2024	Dec 31, 2023
Current Assets	390,966,604	378,684,861
Cash and cash equivalents	119,216	26,246
Financial Instruments	390,855,051	378,504,654
Credit from operations	14,470	10,162
Other assets	(22,133)	143,799
Non-current assets	22,131,036	20,251,955
Financial Instruments	21,827,781	19,939,487
Credit from operations	34,427	36,566
Other assets	268,828	275,902
Total Assets	413,097,640	398,936,816
Current Liabilities	51,018,199	55,376,466
Amounts payable	997,153	1,532,948
Debt from insurance operations	11,611	13,919
Insurance contract	49,661,914	53,765,585
Other liabilities	347,521	64,014
Non-Current Liabilities	353,584,558	335,947,925
Insurance contract	351,814,481	334,743,291
Other liabilities	1,770,077	1,204,634
Equity	8,494,883	7,612,425
Capital and reserves	7,566,849	7,846,850
Accumulated profit	538,631	
Asset valuation adjustment	897,241	(4,540)
Other comprehensive results	(507,838)	(229,885)
Liabilities and Equity	413,097,640	398,936,816
Attributable to BB Seguridade	6,370,738	5,708,938
Unrealized result (1)	(13,242)	(13,612)
Investment balance	6,357,496	5,695,326

<sup>(1)</sup> Amount refers to the unrealized result of the sale of the shareholding in MAPFRE Nossa Caixa Vida e Previdência (MNCVP) in July 2012.

The impacts of adopting CPC 50 [IFRS 17] and CPC 48 [IFRS 9] on Shareholders' Equity, for comparability purposes, are shown in the following table:

		R\$ thousand	
	Mar 31, 2024	Dec 31, 2023	
Equity - BRGAAP and IFRS	8,494,883	7,612,425	
Equity - SUSEPGAAP	7,196,627	6,699,945	



## c.3) Brasildental Operadora de Planos Odontológicos S.A. (Brasildental)

## **Income Statement Information**

noome statement information		R\$ thousand
	01.01 to 02.29.2024 (2)	1 st Quarter 2023
Result of insurance contracts	19,248	19,024
Result of contracts BBA (1)	5,263	4,996
Result of contracts PAA (1)	13,985	14,028
Insurance expenses	(15,757)	(13,321)
Insurance margin	3,491	5,703
Financial result	199	881
Financial income	550	925
Financial expenses	(351)	(44)
Other income and expenses	(708)	(785)
Income before taxes	2,982	5,799
Taxes	(992)	(1,381)
Profit sharing	(102)	(107)
Net income	1,888	4,311
Other comprehensive results	(25)	
Comprehensive income	1,863	4,311
Attributable to BB Seguridade	1,416	3,234
Adjustment (3)	1,992	
Equity income	3,408	3,234

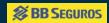
<sup>(1)</sup> BBA - Building Block Approach and PAA - Premium Allocation Approach.

The impacts of adopting CPC 50 [IFRS 17] and CPC 48 [IFRS 9] on net income and comprehensive income, for comparability purposes, are shown in the following table:

		R\$ thousand
	01.01 to 02.29.2024	1 st Quarter 2023
Net income - BRGAAP and IFRS	1,888	4,311
Net income - ANSGAAP	3,913	4,483
Comprehensive income - BRGAAP and IFRS	1,863	4,311
Comprehensive income - ANSGAAP	3,913	4,483

<sup>(2)</sup> Balance with a one-month lag

<sup>(3)</sup> Equivalence result from December 2023 recognized in the period.



### **Balance Sheet Information**


		R\$ thousand
	02.29.2024	Dec 31, 2023
Current Assets	35,074	35,708
Cash and cash equivalents	1,057	1,703
Financial Instruments	33,468	31,029
Current tax assets	304	304
Other assets	245	2,672
Non-Current Assets	2,125	3,158
Deferred tax assets	1,839	2,582
Fixed and intangible	286	306
Other assets	<del></del>	270
Total Assets	37,199	38,866
Current Liabilities	17,353	18,556
Amounts payable	3,857	4,512
Current tax liability	1,388	1,250
Debt from insurance operations	377	151
Insurance Contract	11,646	12,610
Other liabilities	85	33
Non-Current Liabilities	322	305
Other liabilities	322	305
Equity	19,524	20,005
Capital and reserves	14,868	17,212
Accumulated losses	1,888	
Other comprehensive results	2,768	2,793
Liabilities and Equity	37,199	38,866
Attributable to BB Seguridade	14,645	15,005
Adjustment (2)	(4,876)	(3,750)
Investment balance	9,769	11,255

The impacts of adopting CPC 50 [IFRS 17] and CPC 48 [IFRS 9] on Shareholders' Equity, for comparability purposes, are shown in the following table:

		R\$ thousand
	02.29.2024	Dec 31, 2023
Equity - BRGAAP and IFRS	19,524	20,005
Equity - ANSGAAP	21,466	21,895

Balance with a one-month lag.

Despite the delay in the accounting recognition of the investment, dividends in the amount of R\$4,874 thousand, received in March 2024 and R\$3,749, received in December 2023, are reflected in the investment balance.



# c.4) Brasilcap


# **Income Statement Information**

		R\$ thousand
	1 st Quarter 2024	1 st Quarter 2023
Net income from capitalization operations	U	(2,333)
Income from operations	1,663,808	1,429,108
Costs	(1,683,819)	(1,431,441)
Financial result	126,312	95,043
Financial income	292,871	282,667
Other financial income	1,647	14,408
Financial expenses	(162,436)	(172,655)
Other financial expenses	(5,770)	(29,377)
Equity result	(722)	(675)
Depreciation and amortization	(722)	(675)
Other income and expenses	15,213	13,285
Other income	15,869	14,116
Other expenses	(656)	(831)
Operational result	120,792	105,320
Gains/losses on non-current assets	(12)	(5)
Income before taxes	120,780	105,315
Taxes	(47,649)	(42,159)
Profit sharing	(2,401)	(469)
Net income	70,730	62,687
Other comprehensive results	5,237	16,025
Comprehensive income	75,967	78,712
Attributable to BB Seguridade	47,225	41,855
Equity income	47,225	41,855

# **Balance Sheet Information**

		R\$ thousand
	Mar 31, 2024	Dec 31, 2023
Current Assets	7,416,588	9,377,327
Cash and cash equivalents	87	34
Financial instruments	7,329,234	9,301,068
Other assets current	87,267	76,225
Non-Current Assets	5,743,043	4,108,791
Financial instruments	4,269,143	2,670,477
Other non-current assets	1,473,900	1,438,314
Current Liabilities	11,236,603	11,473,796
Technical provisions	11,151,981	11,335,717
Dividends payable	2,250	2,746
Other liabilities	82,372	135,333
Non-Current Liabilities	1,272,030	1,246,101
Financial liabilities	10,703	10,703
Other liabilities	1,261,327	1,235,398
Equity	650,998	766,221
Attributable to BB Seguridade	434,657	511,587
Adjustment (1)	110,749	110,749
Investment balance	545,406	622,336

<sup>(1)</sup> Goodwill on the acquisition of equity interest in the company Sulacap by BB Seguros, which took place on 07,22,2011.



# c.5) Ciclic

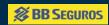
# **Income Statement Information**

		R\$ thousand
	1 st Quarter 2024	1 st Quarter 2023
Commission income	4,383	10,554
Costs	(2,433)	(3,367)
Financial result	(205)	(288)
Interest income		1
Other financial income	57	18
Interest expense	(35)	(8)
Other financial expenses	(227)	(299)
Resultado patrimonial	(6,115)	(6,820)
Depreciation and amortization	(659)	(574)
Other equity income/expenses	(5,456)	(6,246)
Other income and expenses	5,764	(29)
Other income	8,041	0
Other expenses	(2,277)	(29)
Operational result	1,394	50
Income before taxes	1,394	50
Taxes	(206)	
Net income	1,188	50
Attributable to BB Seguridade	1,188	50
Balance adjustment	891	38
Equity income	891	38

# **Balance Sheet Information**

		R\$ thousand
	Mar 31, 2024	Dec 31, 2023
Current Assets	9,812	11,096
Cash and cash equivalents	1,378	3,628
Financial instruments	2,026	1
Other assets	6,408	7,467
Non-Current Assets	6,785	7,546
Other assets	6,785	7,546
Current Liabilities	9,447	12,609
Financial liabilities	1,094	1,341
Technical provisions	4,021	3,351
Other liabilities	4,332	7,917
Equity	7,150	6,033
Attributable to BB Seguridade	5,363	4,525
Results from previous exercises (1)	133	(166)
Investment balance	5,496	4,359

<sup>(1)</sup> Refers to results from years prior to BB Corretora's participation in Ciclic.



# c.6) BB Corretora


# **Income Statement Information**

		R\$ thousand
	1 st Quarter 2024	1 st Quarter 2023
Operating income	1,190,717	1,068,267
Commission income, net	1,190,717	1,068,267
Cost of Services Provided	(46,016)	(50,722)
Gross Profit	1,144,701	1,017,545
Other income and expenses	(34,889)	(28,617)
Income from investments in equity interests	891	38
Personnel expenses	(16,047)	(13,669)
Administrative and selling expenses	(11,731)	(7,807)
Tax expenses	(5,495)	(5,435)
Others	(2,507)	(1,744)
Income Before Financial Income and Expenses	1,109,812	988,928
Financial result	91,569	83,337
Financial income	116,422	115,425
Financial expenses	(24,853)	(32,088)
Income before taxes	1,201,381	1,072,265
Taxes	(408,119)	(364,554)
Net income	793,262	707,711
Other comprehensive results	246	53
Comprehensive Income	793,508	707,764
Attributable to BB Seguridade	793,508	707,764
Equity income	793,508	707,764



#### **Balance Sheet Information**

	W. 04 0004	R\$ thousan
	Mar 31, 2024	Dec 31, 2023
Current Assets	3,249,311	4,456,686
Cash and cash equivalents	2,092,444	3,321,812
Commissions receivable	1,149,333	1,128,077
Other assets	7,534	6,797
Non-Current Assets	3,090,397	2,887,911
Financial assets at fair value through profit or loss	1,628,392	1,586,371
Current tax assets	5,800	5,800
Deferred tax assets	10,436	9,659
Commissions receivable	1,198,016	1,046,897
Investments in associates	5,495	4,358
Other assets	242,258	234,826
Total Assets	6,339,708	7,344,597
Current Liabilities	2,626,957	4,589,865
Statutory obligation		1,573,893
Contingent liabilities	16,587	14,933
Current tax liabilities	329,890	949,072
Unearned commissions	2,191,412	1,952,798
Other liabilities	89,068	99,169
Non-Current Liabilities	2,913,371	2,748,860
Other provisions	14,104	13,501
Commissions to be appropriated	2,899,267	2,735,359
Total Liabilities	5,540,328	7,338,725
Equity	799,380	5,872
Capital	1,000	1,000
Capital reserves	4,975	4,975
Income reserves	200	200
Other comprehensive results	(57)	(303)
Retained earnings	793,262	
Total Equity	799,380	5,872
Total Liabilities and Equity	6,339,708	7,344,597
Attributable to BB Seguridade	799,380	5,872
Investment balance	799,380	5,872



# **8 - COMMISSIONS INCOME**

		R\$ thousand
	Consol	idated
	1st Quarter 2024	1st Quarter 2023
Gross commission income	1,375,270	1,237,694
Brasilseg/ABS	1,000,421	922,541
Brasilprev	198,003	166,665
Brasilcap	135,270	103,310
MAPFRE Seguros Gerais (1)	39,530	43,408
Others	2,046	1,770
Cancellations	(29,087)	(30,517)
Brasilseg/ABS	(16,597)	(15,390)
Brasilprev	(11,279)	(13,750)
Brasilcap	(715)	(147)
MAPFRE Seguros Gerais (1)	(496)	(1,230)
Deductions from commission income	(155,466)	(138,910)
Cofins	(102,121)	(91,620)
ISS	(31,174)	(27,399)
PIS	(22,171)	(19,891)
Net commission income	1,190,717	1,068,267

<sup>(1)</sup> Includes Auto and Major Risk Insurance.

There are no amount of commissions income in parent.

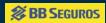
# 9 - COSTS OF SERVICES PROVIDED

		R\$ thousand
	Consolidated	
	1 <sup>st</sup> Quarter 2024	1st Quarter 2023
Administrative cost products	(29,571)	(32,602)
Operational support cost	(10,300)	(11,995)
Data processing cost	(6,145)	(6,125)
Total	(46,016)	(50,722)

There are no service costs provided in the Parent.

# **10 - PERSONNEL EXPENSES**

				R\$ thousand
	Pare	ent	Consoli	dated
	1 <sup>st</sup> Quarter 2024	1st Quarter 2023	1st Quarter 2024	1st Quarter 2023
Salaries	(1,574)	(1,873)	(11,621)	(10,497)
Social security costs	(867)	(1,138)	(6,381)	(6,069)
Benefits	(255)	(300)	(2,017)	(1,822)
Fees	(194)	(302)	(1,033)	(1,045)
Training	(7)	(27)	(87)	(129)
Total	(2,897)	(3,640)	(21,139)	(19,562)



# 11 - ADMINISTRATIVE EXPENSES AND SALES

				R\$ thousand
	Parent		Consolidated	
	1st Quarter 2024	1st Quarter 2023	1st Quarter 2024	1st Quarter 2023
Systems development	(166)	(152)	(3.978)	(2.483)
Commercial actions and sales			(3.669)	(1.615)
Remuneration of banking correspondents			(1.539)	(996)
Rent expenses and condominium fee	(257)	(320)	(1.253)	(1.344)
Service travels	(111)	(85)	(489)	(342)
Audit	(56)	(26)	(426)	(211)
Software	(20)	(24)	(257)	(170)
Communication			(253)	
Court lawsuits	(11)		(249)	(736)
Transport	(16)	(15)	(189)	(154)
Consultancy	(40)	(29)	(171)	(155)
Promotions and public relations	(3)	(7)	(146)	(547)
Publications	(32)	(30)	(32)	(30)
Other	(56)	(33)	(368)	(246)
Total	(768)	(721)	(13,019)	(9,029)

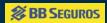
# **12 - TAXES**

# a) Breakdown of income tax (IR) and social contribution expenses (CSLL)

				R\$ thousand
	Pare	ent	Consoli	dated
	1 <sup>st</sup> Quarter 2024	1st Quarter 2023	1st Quarter 2024	1st Quarter 2023
Current values	(2,507)	-	(413,910)	(366,794)
Domestic income tax and social contribution	(2,507)		(413,910)	(366,794)
Deferred values	140		913	493
Deferred tax assets	140	-	913	493
Temporary differences	140		913	493
Total	(2,367)	-	(412,997)	(366,301)

# b) Reconciliation of Income Tax and Social Contribution Expenses

				R\$ thousand
	Par	ent	Consolidated	
	1st Quarter 2024	1 <sup>st</sup> Quarter 2023	1st Quarter 2024	1st Quarter 2023
Profit before income tax and social contribution	2,025,412	1,832,959	2,436,042	2,199,260
a) Total income tax (25%) and CSLL (9%) chages	(688,640)	(623,206)	(828,254)	(747,748)
Effect on the tax calculation:				
<ul> <li>b) Nontaxable income - share of profit (loss) of subsidiaries associates and joint ventures (34%)</li> </ul>	685,521	624,278	414,453	382,511
<ul> <li>Non-deductible expenses, net of nontaxable income (34%)</li> </ul>	612	(1,072)	(109)	(1,557)
Income tax and social contribution (a+b+c)	(2,507)	-	(413,910)	(366,794)
Intertemporal Differences				
Constitution/(Reversal) of the Period:	140	_	913	493
d) (Expenses)/Deferred Tax Income	140		913	493
Total IR and CS (a+b+c+d)	(2,367)	_	(412,997)	(366,301)



#### c) Tax Expenses

				R\$ thousand
	Pare	ent	Consolidated	
	1st Quarter 2024	1 <sup>st</sup> Quarter 2023	1st Quarter 2024	1st Quarter 2023
On financial income and other				
Cofins	(2,294)	(3,486)	(7,754)	(10,332)
PIS/Pasep	(381)	(578)	(1,268)	(1,690)
IOF	(1)	(2)	(1)	(2)
Other	(6)	(14)	(88)	(82)
Total	(2,682)	(4,080)	(9,111)	(12,106)

# d) Current tax assets

				R\$ thousand
	Paren	t	Consolidated	
	Mar 31, 2024	Dec 31, 2023	Mar 31, 2024	Dec 31, 2023
Current Assets	8,953	18,827	12,393	42,584
Antecipation of IR e CS (1)	1,559		106,530	
IRRF	9,236	20,790	43,831	129,812
(-) Current taxes deducted/offset	(1,842)	(1,963)	(137,968)	(87,228)
Non-Current Assets	111,586	93,591	143,111	100,967
Taxes to compensate	111,807	93,738	143,630	101,114
(-) Current taxes deducted/offset	(221)	(147)	(519)	(147)
Total (2)	120,539	112,418	155,504	143,551

<sup>(1)</sup> The balance as at March 31,2024 (controlling shareholder and consolidated) refers to the calculation of income tax and social contribution based on

# e) Deferred Tax Assets


				R\$ thousand
		Pare	nt	
	Dec 31, 2023	Addition	Derecognition	Mar 31, 2024
Temporary differences				
Liabilities provision	222	257	(116)	363
Total deferred tax assets	222	257	(116)	363
Incone tax	163	189	(85)	267
Social contribution	59	68	(31)	96

				R\$ thousand
		Pare	nt	
	Dec 31, 2022	Addition	Derecognition	Dec 31, 2023
Temporary differences				
Liabilities provision	28	277	(83)	222
Total deferred tax assets	28	277	(83)	222
Incone tax	20	204	(61)	163
Social contribution	8	73	(22)	59

				R\$ thousand
		Consolid	dated	
	Dec 31, 2023	Addition	Derecognition	Mar 31, 2024
Temporary differences				
Liabilities provision	10,191	2,369	(1,453)	11,107
Amortization of goodwill	3,053			3,053
Total deferred tax assets	13,244	2,369	(1,453)	14,160
Incone tax	10,543	1,742	(1,065)	11,220
Social contribution	2,701	627	(388)	2,940

annual taxable income, with monthly payments by estimate or trial balance of suspension or reduction.

(2) The balances on March 31,2024 and December 31,2023 (parent company and consolidated) refer mainly to the IRRF of previous years uncompensated/deducted.



			R\$ thousand
	Consolid	dated	
Dec 31, 2022	Addition	Derecognition	Dec 31, 2023
4,720	12,231	(6,760)	10,191
3,053			3,053
7,773	12,231	(6,760)	13,244
6,521	8,993	(4,971)	10,543
1,252	3,238	(1,789)	2,701
	4,720 3,053 <b>7,773</b> 6,521	Dec 31, 2022     Addition       4,720     12,231       3,053        7,773     12,231       6,521     8,993	4,720 12,231 (6,760) 3,053 7,773 12,231 (6,760) 6,521 8,993 (4,971)

# f) Expected Realization

				R\$ thousand
	Parer	Parent		dated
	Non Value	Present Value	Valor Nominal	Valor Presente
In 2024			13,022	11,513
In 2025	216	168	216	168
In 2026	6	4	6	4
Total	222	172	13,244	11,685

The expected realization of deferred tax assets (tax credits) is supported by a technical study prepared for de base date of Dec 31, 2022, and is calculated based on the discounted present value of the average Selic rate (TMS) projected for each reporting period.

During the first quarter of 2024, tax credits were realized in the amount of R\$ 116 thousand in the parent company and R\$ 1,453 thousand in the consolidated.

#### g) Current tax liabilities


				R\$ thousand
	Paren	t	Consolidated	
	Mar 31, 2024	Dec 31, 2023	Mar 31, 2024	Dec 31, 2023
Icome tax	1,842	1,963	304,341	743,296
Social contribution	665	670	109,569	239,225
Cofins	190	127	36,858	36,739
ISS			11,026	10,861
Pasep	31	20	7,911	7,856
Other	1,076	19	1,078	62
(-) Current taxes deducted/offset	(2,063)	(2,110)	(138,487)	(87,376)
Total	1,741	689	332,296	950,663

# h) Deferred Tax Liabilities

		R\$ thousand
	Consolidated	
	Mar 31, 2024	Dec 31, 2023
Arising from partnership with Mapfre (1)	223,387	223,387
Arising from amortization of Brasilcap's goodwill	4,647	4,647
Other temporay differences	531	531
Total	228,565	228,565

<sup>(1)</sup> Refers to the provision for deferred taxes arising from intangibles in the investment in BB MAPFRE.

There is no balance of deferred tax liabilities in the Controller,



#### 13 - OTHER INCOME AND EXPENSE

				R\$ thousand
	Parer	nt	Consol	idated
	1st Quarter 2024	1st Quarter 2023	1st Quarter 2024	1st Quarter 2023
Income of ADR (1)	2,201	3,018	2,201	3,017
(Addition)/Reversal of provisions for labor, tax and civil lawsuits	(415)	(1)	(2,666)	(1,455)
Depreciation/amortization expense	(42)	(40)	(325)	(320)
Other				(59)
Total	1,743	2,977	(790)	(1,183)

<sup>(1)</sup> Refers to the sharing, by the depositary bank of the ADR Level I program, of the income from issuance fees, cancellation and processing of dividends charged to investors holding ADRs (American Depositary Receipts) of BB Seguridade, with the purpose of defray Program expenses.

#### 14 - FINANCIAL RESULT

				R\$ thousand
	Pare	ent	Consoli	dated
	1st Quarter 2024	1st Quarter 2023	1st Quarter 2024	1st Quarter 2023
Financial Income	53,524	81,823	156,422	175,795
Yield from financial investments	17,758	2,006	150,967	169,890
Monetary adjustment of judicial deposits	1		2,904	3,531
Monetary adjustment of taxes	1,854	2,326	2,544	2,366
Monetary adjustment of dividends	33,904	77,483		
Other	7	8	7	8
Financial Expenses	(39,745)	(79,511)	(40,002)	(79,597)
Monetary adjustment of dividends	(38,377)	(77,280)	(38,377)	(77,281)
Financial system services	(623)	(462)	(752)	(547)
Loss on financial investments	(745)	(1,769)	(745)	(1,769)
Fair Value Adjustment of Federal Government Securities			(128)	
Financial Result	13,779	2,312	116,420	96,198


#### 15 - CASH AND CASH EQUIVALENTS

R\$ thousand

	Paren	Parent		Consolidated	
	Mar 31, 2024	Dec 31, 2023	Mar 31, 2024	Dec 31, 2023	
Cash	454	464	3,580	5,658	
Repurchase agreements (1)	309,872	644,606	3,468,529	4,747,084	
Total	310,326	645,070	3,472,109	4,752,742	

<sup>(1)</sup> Refers to investments in repurchase agréments with Banco do Brasil S.A., backed by federal government securities with daily liquidity and insignificante risk of change in fair value.

The financial investments in repurchase agreements are categorized as financial assets at fair value through profit or loss and level 1 in the fair value hierarchy.



#### **16 - FINANCIAL INSTRUMENTS**

#### a) Financial Assests at Fair Value through Profit or Loss

							R\$ thousand
				Parent			
	Dec 31, 2023				Mar 31,	2024	
	Cost Value	Market Value	Applications	Redemptions	Yield	Cost Value	Market Value
Long-term fund	15,019	21,020	3,912		669	18,931	25,601
Total	15,019	21,020	3,912		669	18,931	25,601

				Consolidated			
	Dec 31,	Dec 31, 2023				Mar 31, 2024	
	Cost Value	Market Value	Applications	Redemptions	Yield	Cost Value	Market Value
TPF (1)	1,433,111	1,586,371			42,021	1,433,111	1,628,392
Long-term fund (2)	15,019	21,020	3,912		669	18,931	25,601
Total	1,448,130	1,607,391	3,912	_	42,690	1,452,042	1,653,993

<sup>(1)</sup> Amounts invested in Federal Public Bonds, in their entirety LFTs maturing in 09.2025, 03.2026 and 09.2026.

#### b) Fair Value Hierarchy

The Company classifies financial instruments into three levels of subjectivity in determining fair value. The different levels are defined as follows:

- Level 1: Quoted prices in active markets for identical assets or liabilities;
- Level 2: Inputs other than quoted prices included within Level 1 that are observable for the asset or liability, either directly (prices) or indirectly (derived from prices);
- Level 3: Assumptions for the asset or liability that are not based on observable market data (unobservable inputs). There are no financial instruments classified in level 3 of the investment portfolio.

			Parent			
	Mar 31, 2024			ı	Dec 31, 2023	
	Level 1	Level 3	Total	Level 1	Level 3	Total
Long-term fund		25,601	25,601	-	21,020	21,020
Total	-	25,601	25,601	_	21,020	21,020

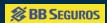
						R\$ thousand
			Consolid	ated		
	Mar 31, 2024			ı	Dec 31, 2023	
	Level 1	Level 3	Total	Level 1	Level 3	Total
Long-term fund		25,601	25,601		21,020	21,020
TPF	1,628,393		1,628,393	1,586,371		1,586,371
Total	1,628,393	25,601	1,653,994	1,586,371	21,020	1,607,391

# 17 - DIVIDENDS RECEIVABLE

				R\$ thousand
	Parent		Consolidated	
	Mar 31, 2024	Dec 31, 2023 <sup>(1)</sup>	Mar 31, 2024	Dec 31, 2023
Dividends receivable		2,362,126		444

<sup>(1)</sup> Refers to dividends received from BB Corretora and BB Seguros on 01.17.2024 and 02.22.2024.

<sup>(2)</sup> Refers to investments in Private Equity Investment Funds (FIP) whose objective is to invest its Shareholders' Equity in the acquisition of shares, or financial instruments that present participation, in companies in the initial stage of operation.



#### 18 - COMMISSIONS RECEIVABLE

		R\$ thousand
	Consolidated	
	Mar 31, 2024	Dec 31, 2023
Current Assets	1,149,333	1,128,077
Brasilseg/ABS	1,055,231	1,037,900
MAPFRE Seguros Gerais	74,897	77,195
Brasilprev	11,472	9,136
Brasilcap	7,643	3,757
Others	90	89
Non-Current Assets	1,198,016	1,046,897
Brasilseg	1,198,016	1,046,897
Total	2,347,349	2,174,974

There are no amount of comissions receivable in parent.

Comissions Receivables are classified as financial assets valued at amortized cost, as described in Note 4.

#### 19 - INTANGIBLE ASSET

#### a) ERP - Enterprise Resource Planning

						R\$ thousand	
		Parent and Consolidated					
	Dec 31, 2023	1st Quarter 2024					
	Book value	Acquisitions	Amortization	Cost value	Accumulated amortization	Book value	
Software – ERP (1)	3,584	-	(223)	7,729	(4,368)	3,361	

<sup>(1)</sup> In January 2018, the amortization of Enterprise Resource Planning (ERP) began, according to CPC 04 [IAS 38] - Intangible Assets in which the amortization period of intangible assets with a defined useful life is 10 years and amortization is calculated at the annual rate of 10% and recognized to the income statement on a straight-line method. For new acquisitions, the amortization period is the remaining of the useful life.

# a.1) Estimate for amortization


					R\$ mil
	04.01 to 12.31.2024	2025	2026	2027	Total
Amounts to be amortized	673	896	896	896	3,361

#### 20 - OTHER ASSETS

				R\$ thousand
	Parent		Consolidated	
	Mar 31, 2024	Dec 31, 2023	Mar 31, 2024	Dec 31, 2023
Current Assets	14,355	13,526	12,850	9,911
Receivables from related comparies (1)	9,043	10,417	7,591	6,788
Receivables from ADR	5,195	2,994	5,195	2,994
Other	117	115	64	129
Non-Current Assets	118	49	242,376	234,873
Judicial deposits (2)	97	25	242,355	234,849
Fixed asset	21	24	21	24
Total	14,473	13,575	255,226	244,784

<sup>(1)</sup> In the parent company, refers to the reimbursement of apportionment of administrative expenses between BB Seguridade and its subsidiaries BB Seguros and BB Corretora. In the consolidated, it includes amounts receivable related to the reimbursement agreement entered between BB Corretora, Brasilseg and Aliança do Brasil Seguros and amounts receivable relating to brokerage in processing.

<sup>(2)</sup> It refers, mainly, to a lawsuit of a fiscal nature, with the purpose of annulling an administrative decision that did not ratify declarations of compensation of negative balances of IRPJ with several taxes of its own. The updated value of the referred judicial deposit is R\$ 177,703 thousand (R\$ 175,555 thousand on December 31, 2023), monetary restatement using the SELIC rate.



#### 21 - CORPORATE AND STATUTORY OBLIGATIONS

				R\$ thousand		
	Parei	Parent		t Consolidated		ated
	Mar 31, 2024	Dec 31, 2023	Mar 31, 2024	Dec 31, 2023		
Dividends payable (1)	231	2,455,234	231	2,455,234		
Capital reduction payable	75	75	75	75		
Total	306	2,455,309	306	2,455,309		

<sup>(1)</sup> The dividends distributed on Dec 31, 2023, were paid to the shareholders on Feb 22, 2024.

#### 22 - PROVISIONS AND CONTINGENT LIABILITIES

#### a) Contingent Assets

In accordance with CPC 25 [IAS 37] - Provisions, Contingent Liabilities and Contingent Assets, no contingent assets were recognized in the individual and consolidated financial statements.

#### b) Contingent Liabilities - Probable

#### b.1) Tax Lawsuits

Tax lawsuits related to BB Corretora, which arise, mainly, from municipal/district tax assessments (discussing the collection of the Tax on Services of Any Nature - ISSQN); and lawsuits of the Federal Government filed in the administrative or judicial spheres discussing federal taxes (notably non-validation of offsetting of own taxes against other taxes).

On March 31, 2024, BB Corretora had a total of 39 (thirty nine) active tax lawsuits discussing tax matters, classified as remote, possible or probable, depending on the phase of the lawsuit and specific situation related to each case. These lawsuits are distributed as follows: (i) 25 (twenty five) of them in the administrative sphere, exclusively, with the Federal Revenue of Brazil (RFB); and (ii) 14 (fourteen) of them filed in the Brazilian courts, 10 (ten) of them in the State courts and 04 (four) in the Federal courts.

In the main lawsuit classified as probable, BB Corretora is a party in a lawsuit whose cause of action is related to the collection of ISSQN, in progress with the TJ/MG, to which the initial cause value of R\$ 8.3 million was attributed and, filed on June 29, 1998. This action was judged by the competent court, which recognized the right of the Municipality to receive the ISSQN required. During the course of the lawsuit, in the context of discussion of stays of execution, a judicial deposit was made to guarantee the court with Banco do Brasil, whose residual value restated on Dec 31, 2023 is approximately R\$ 89.9 thousand (one since there was a decision favorable to the plaintiff in settlement of the sentence, in which the court determined the withdrawal of R\$ 527.8, on Aug 16, 2021 - related to the undisputed case). Furthermore, in said decision, the court determined that after the procedural reorganization measures; a permit is issued in favor of BB Corretora to raise any residual balance available to the court, which on Dec 31, 2023 is still pending analysis and measures by the court.


As for BB Seguridade and BB Seguros, they do not have tax lawsuits with significant amounts.

#### b.2) Civil Lawsuits

In civil lawsuits involving BB Seguridade, BB Seguros and BB Corretora, we highlight the claims for various indemnities (material damages, moral damages, etc., for example), notably resulting from consumer relations involving security products and the like (personal insurance and equity, open private pension, capitalization and dental plans).

#### b.3) Labor Lawsuits

The labor claims involving BB Seguros and BB Corretora arise mainly from labor claims of a civil nature, arising mainly from business group life insurance, whose original employers (private companies customers of the conglomerate) contract for their employees and, the beneficiaries of these in the process of inventory and sharing, demand the payment of insurance indemnity; and third-party claims to the detriment of BB Seguros and its investees and BB Corretora, as a member of the BB Seguridade Group, especially, requiring any subordinate of the Companies. On the other hand, labor lawsuits involving BB Seguridade are filed by former employees (assigned by Banco do Brasil), discussing rights arising from the 7<sup>th</sup> and 8<sup>th</sup> bank overtime and the respective effects on other salary amounts.



# b.4) Provisions for civil, tax and labor lawsuits classified as probable

In accordance with CPC 25 [IAS 37], BB Seguridade constitutes a provision for tax, civil and labor claims with a probable risk of loss

These provisions refer, mainly, to the contingencies recorded in BB Corretora.

		R\$ thousand		
_	Consolidated			
	1 <sup>st</sup> Quarter 2024	1st Quarter 2023		
Labor Lawsuits				
Initial balance	71	28		
Addition/Update	342			
Reversal of the provision	-			
Write-off by payment	-			
Closing balance	413	28		
Tax Lawsuits				
Initial balance	34	7		
Addition/Update	2			
Reversal of the provision	-			
Write-off by payment	-			
Closing balance	36	7		
Civil Lawsuits				
Initial balance	29,894	13,847		
Addition/Update (1)	5,832	2,069		
Reversal of the provision	(3,509)	(613)		
Write-off by payment				
Closing balance	32,217	15,303		
Total	32,666	15,338		

<sup>(1)</sup> In the 1<sup>st</sup> Quarter 2024, includes the amount of R\$ 441 thousand related to monetary restatement (R\$ 340 thousand in the 1<sup>st</sup> Quarter 2023).

In the 1<sup>st</sup> Quarter 2024, the amounts of R\$ 369 thousand related to Labor claims (R\$ 28 thousand in the 1<sup>st</sup> Quarter 2023) and R\$ 700 thousand related to Civil claims (R\$ 54 thousand in the 1<sup>st</sup> Quarter 2023) were provisioned in the BB Seguridade. To the Tax claims there are no provisions.

#### **Expected outflows of economic benefits**

	Labor lawsuits	Tax lawsuits	Civil lawsuits	Total
Up to 5 years	410	15	31,167	31,592
Over 5 years	3	21	1,050	1,074
Total	413	36	32,217	32,666

Given the scenario of uncertainties in the duration of the proceedings, as well as the possibility of changes in the jurisprudence of the courts, the outflow of economic benefits has been estimated based on the best available information.


#### c) Contingent Liabilities - Possible

Tax and civil demands classified as possible risk are exempt from provisioning, in accordance with CPC 25 [IAS 37].

#### c.1) Tax Lawsuits

In the tax lawsuits, classified as possible, we have those referring to BB Corretora, which contests the non-recognition of IRPJ, CSLL, PIS and COFINS compensation requests made between 1999 and 2003, due to the non-recognition of negative balances from 1995 and 1997 and the deduction of CSLL amounts from the IRPJ calculation basis granted in a Writ of Mandamus decision.

In accordance with applicable legislation, notably CPC 25 - Provisions, Contingent Liabilities and Contingent Assets, actions with remote or possible risk classification are exempt from the constitution of a provision. However, in the main lawsuit classified as possible, BB Corretora has a legal dispute related to "DCOMP - IRPJ Negative Balance", with TRF1 / Court of Brasília/DF, whose initial value of the cause was R\$ 82.3 million, filed on Apr 18, 2011. The process is in the initial knowledge phase (no judgment has been issued yet). It should also be mentioned that this process has a judicial deposit (coming from



the administrative phase of the discussion) in the amount of approximately R\$ 188.6 million (base date: Dec 31, 2023) deposited in a judicial account at Caixa Econômica Federal.

BB Seguridade and BB Seguros do not have tax claims with significant amounts.

#### c.2) Civil Lawsuits

In civil lawsuits involving BB Seguridade, BB Seguros and BB Corretora, we highlight the claims for various indemnities (material damages, moral damages, etc., for example), notably resulting from consumer relations involving security products and the like (personal insurance and equity, open private pension, capitalization and dental plans).

#### Balances of contingent liabilities classified as possible

				R\$ thousand
	Pare	Parent		lidated
	Mar 31, 2024	Dec 31, 2023	Mar 31, 2024	Dec 31, 2023
Tax lawsuits (1)		-	313,558	305,562
Civil lawsuits	31	15	2,800	2,629
Total	31	15	316,358	308,191

<sup>(1)</sup> Refers mainly to the tax lawsuit filed by BB Corretora with the objective of annulling an administrative decision that did not ratify declarations of offsetting negative IRPJ balances with different taxes. There is a guarantee deposit for the mentioned action as shown in item d) Deposits in Guarantee of Funds.

BB Seguridade does not have contingent liabilities of its investees shared with other shareholders of the investees and is not jointly and severally liable for all or part of the liabilities of its investees.

#### d) Deposits in Guarantee of Funds

Guarantee deposits are cash deposits and are made with Banco do Brasil or another official financial institution, as a means of payment or as a means of guaranteeing the payment of convictions, indemnities, agreements and other expenses resulting from legal proceedings. The amounts are presented in the balance sheet under Other Assets.

#### Balances of escrow deposits formed for provisions and contingent liabilities


				R\$ thousand
	Paren	Parent		
	Mar 31, 2024	Dec 31, 2023	Mar 31, 2024	Dec 31, 2023
Tax lawsuits (1)			234,970	232,156
Civil lawsuits	86	11	7,360	2,632
Labor lawsuits	12	12	25	61
Total	98	23	242,355	234,849

<sup>(1)</sup> Refers mainly to a tax lawsuit aimed at annulling an administrative decision that did not ratify declarations of offsetting negative IRPJ balances with various taxes. The updated amount of the aforementioned judicial deposit is R\$ 177,703 thousand (R\$ 175,555 thousand on Dec 31, 2023), referring to the investee BB Corretora.

#### 23 - UNEARDED COMMISSIONS

		R\$ thousand
	Consolidated	
	Mar 31, 2024	Dec 31, 2023
Current Liabilities	2,191,412	1,952,798
Brasilseg/ABS	2,118,189	1,865,674
MAPFRE Seguros Gerais	73,031	86,936
Others	192	188
Non-Current Liabilities	2,899,267	2,735,359
Brasilseg/ABS	2,858,007	2,705,710
MAPFRE Seguros Gerais	41,260	29,649
Total	5,090,679	4,688,157

There are no amount of unearned commissions in parent.



#### 24 - OTHER LIABILITIES

				R\$ thousand
	Paren	t	Consolidated	
	Marc 31, 2024	Dec 31, 2023	Marc 31, 2024	Dec 31, 2023
Current Liabilities				
Payables (1)	52,396	227	55,108	5,863
Amounts payable to related companies (2)	9,427	9,203	84,604	93,024
Annual variable remuneration program of the Executive Board	2,948	3,983	2,948	3,983
Other	77	75	3,209	577
Total	64,848	13,488	145,869	103,447

<sup>(1)</sup> As at March 31,2024, this refers mainly to amounts payable under the share buyback program.

#### **25 - EQUITY**

#### a) Book value per share and earnings per share

The shareholders' equity amounted R\$ 12,020,326 thousand on Mar 31, 2024 (R\$ 9,816,482 thousand on Dec 31, 2023), corresponding a book value per share of R\$ 6.01 per share on Mar 31, 2024 (R\$ 4.91 on Dec 31, 2023).

	Parent and Consolidated		
	1 <sup>st</sup> Quarter 2024	1st Quarter 2023	
Net income attributable to shareholders of the Bank (R\$ thousand)	2,023,045	1,832,959	
Weighted average number of shares - basic and diluted	1,974,952,316	1,996,733,957	
Earnings per share – basic and diluted (R\$)	1.02	0.92	

The weighted average number of shares of common stock outstanding during the period is the number of total shares of common stock held by shareholders at the beginning of the period, adjusted by the number of shares reacquired or issued during the period multiplied by the number of days the shares outstanding have been shareholders in proportion to the total number of days in the period.

The basic earnings per share is calculated by dividing net income attributable to shareholders of the BB Seguridade by the weighted average number of common shares outstanding (not considered treasury shares) in each of the periods presented.

The diluted earnings per share is calculated by dividing net income attributable to shareholders of the BB Seguridade by the weighted average number of common shares outstanding (not considered treasury shares), including the effect of all dilutive potential ordinary shares.


The BB Seguridade has no option, bonus of subscription or its equivalents which provide their holder the right to acquire shares. Thus, the basic and diluted earnings per share are equal and was calculated by dividing the profit attributable to the holders of common shares of the company by the weighted average number of common shares held by shareholders during the period.

#### b) Dividends

BB Seguridade has a Dividend Policy, available on the Investor Relations website, and this Policy is revised at least every three years, or, extraordinarily, at any time, and submitted to the Board of Directors for approval, with the last one occurring on May 05, 2022.

On Dec 15, 2023, the Board of Directors approved, in addition to the interim dividends referring to the profit of the 1st half of 2023 (R\$ 3,210,000 thousand), the distribution of R\$ 2,455,000 thousand, thus adding up to the amount of R\$ 5,665,000 thousand in dividends on profit for the year; and R\$ 22 thousand in dividends prescribed in the second half of the year, totaling R\$ 72 thousand in dividends prescribed in the year (R\$ 50 thousand relating to the first half of the year). Dividends were paid in March 2023. These amounts included R\$ 38,377 thousand in monetary adjustment, at the Selic rate, totaling R\$ 2,493,399 thousand.

<sup>(2)</sup> Refers to the apportionment of expenses calculated in accordance with the contract for sharing customer data, use of staff, distribution network and technological and administrative material resources, entered between Banco do Brasil, BB Seguridade, BB Corretora and BB Seguros. In the Consolidated, it also includes amounts payable to related companies, resulting from brokerage commissions to be returned. On 12/29/2022, the 1st Amendment to the Partnership Restructuring Agreement was signed, providing for the elimination of the price adjustment mechanism, effective for three years, renewable successively, starting in 2023.



#### c) Shareholdings (number of shares)

Stockholders	Mar 31, 2024		Dec 31, 2023	
	Shares	% Total	Shares	% Total
Banco do Brasil	1,325,000,000	66.25	1,325,000,000	66.25
Other stockholders	643,073,819	32.15	651,866,668	32.59
Treasury shares	31,926,181	1.60	23,133,332	1.16
Total	2,000,000,000	100.00	2,000,000,000	100.00
Locals	1,601,714,665	80.09	1,575,774,256	78.79
Foreign	398,285,335	19.91	424,225,744	21.21

#### d) Capital

The capital, fully subscribed and paid in, amounted to R\$ 6,269,692 thousand on Mar 31, 2024 and Dec 31, 2023, it is divided into 2,000,000,000 (two billion) shares, represented in book-entry form and without par value.

#### e) Capital and Profit Reserves

		R\$ thousand
	Parent and Co	nsolidated
	Mar 31, 2024	Dec 31, 2023
Capital Reserves	919	1,805
Profit Reserves	4,446,836	4,446,836
Legal Reserve	699,589	699,589
Reserve for Equalization of Capital Remuneration (1)	3,747,247	3,747,247

The Capital Reserve is made up of the amounts relating to transactions with payment based on shares, as well as the gain or loss on the sale of treasury shares.

The purpose of the Legal Reserve is to ensure the integrity of the capital stock and may only be used to offset losses or increase the capital stock. Of the net income for the period, 5% is invested, before any other allocation, in the constitution of the legal reserve, which will not exceed 20% of the share capital and the balance of the legal reserve plus the amounts of capital reserves that will not exceed 30% of the capital stock.

The Statutory Reserve for Equalization of Capital Remuneration has the purpose of guaranteeing resources for the payment of dividends, including in the form of interest on own capital or its prepayments, limited to 80% of the capital stock value, being formed with resources: equivalent to up to 50% of the net income for the year and arising from the anticipation of dividends.

#### f) Treasury shares

#### f.1) Number of Treasury Shares

Description	Parent and Consolidated		
	Mar 31, 2024	Dec 31, 2023	
Variable Wage Program	46,210	51,502	
Repurcharse Program (1)	31,879,971	23,081,830	
Total	31,926,181	23,133,332	

<sup>(1)</sup> During the period, 21,659 shares were transferred from the Buyback Program to the Directors' Variable Remuneration Program, in addition to the acquisition of 8,819,800 shares in the Company's current Buyback Program.

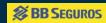
The cost value of treasury shares is R\$ 991,142 thousand and the exchange price on Mar 31, 2024 is R\$ 1,038,239 thousand.

### f.2) Share-Based Payment – Variable Wage Program

The Variable Wage Program Board of BB Seguridade determined that, of the total amount allocated to the payment of variable compensation, 50% will be made in shares of BB Seguridade (BBSE3). From the total paid in shares, 20% will be immediately transferred to the beneficiary ownership and 80% will be deferred for a period of five years. The qualification and classification of administrators are based on indicators that measure the achievement of corporate goals, conditioned on the non-significant reduction in results.

The number of shares allocated to each participant is determined by dividing the net value equivalent to 50% of the fees to which they are entitled, as variable remuneration, by the average price of the share in the week prior to payment. The average price is the simple average of the average daily prices for the week prior to payment. In March 2024, 26,951 shares were paid, at an average price of R\$32.86.

On November 13, 2014, the Brazilian Securities and Exchange Commission (CVM) authorized BB Seguridade to make annually the private trading of its own shares, in order to fund, through these shares, part of the payment of the variable



remuneration compensation of its Executive Board members, without the need to submit, every year, that commission new requests, in the case therefore of permanent authorization.

We present the statement of acquired shares, its distribution and its transfer schedule:

	2020 Program	2021 Program	2022 Program	2023 Program	Total
Shares Distributed	17,973	15,124	10,889	5,413	49,399
Shares to Distribute	4,487	10,074	16,314	21,659	52,534
Total Program Shares	22,460	25,198	27,203	27,072	101,933

Estimated Schedule Transfers						
	Period	2020 Program	2021 Program	2022 Program	2023 Program	Total
Shares to Distribute	March 2025	4,487	5,037	5,438	8,120	23,082
Shares to Distribute	March 2026		5,037	5,438	5,413	15,888
Shares to Distribute	March 2027			5,438	3,789	9,227
Shares to Distribute	March 2028				2,706	2,706
Shares to Distribute	March 2029				1,631	1,631
Total shares to be distributed		4,487	10,074	16,314	21,659	52,534

#### f.3) Repurcharse Program

On August 4, 2023, the Board of Directors approved the opening of a Share Buyback Program issued by the Company, intended for the acquisition of up to 64,249 thousand common shares, for maintenance in treasury and subsequent sale or cancellation, aiming to maximize the generating value for shareholders. The program term is 18 months. In 2023, 19,884 thousand shares were acquired. In the first quarter of 2024, an additional 8,820 thousand shares were acquired, totaling 28,704 thousand shares, as shown below:

Share Buyback Program	
Number of shares repurchased	28,703,900
2023	19,884,100
1 <sup>st</sup> Quarter 2024	8,819,800
Avarage price (R\$)	31.78
Total (R\$ thousand)	912,280

#### g) Other Accumulated Comprehensive Income

The positive balance recorded in Accumulated Other Comprehensive Income in the amount of R\$ 270,964 thousand (R\$ 197,821 thousand negative on December 31, 2023) is mainly composed of:

- i Positive R\$ 649,823 thousand, related to the appreciation resulting from the adjustment to market value, net of tax effects, of securities classified as fair value through other comprehensive income of Braislprev and the devaluation in the companies BB MAPFRE and Brasilcap;
- ii R\$ 378,978 thousand negative, relating to the effects of CPC 50, mainly referring to variations in interest rates on products classified as General Model (BBA) in the companies Brasilprev and BB MAPFRE.


The positive increase in the balance of Other Comprehensive Income is mainly due to the adjustment to the market value of Brasilprev's financial instruments, due to the reclassification of financial assets from Amortized Cost to Fair Value in Other Comprehensive Income (VJORA), as a result of the effects brought by SUSEP Circular 678/2022.

Considering that BB Seguridade does not have securities classified as fair value through other comprehensive income, the amounts contained in its financial statements reflect the amounts existing in the companies in which BB Seguros holds an interest.

#### 26 - RELATED PARTY TRANSACTIONS

BB Seguridade has a policy for transactions with related parties approved by the Board of Directors and disclosed to the market, which guides the behavior of BB Seguridade and its subsidiaries, employees, administrators, and shareholders in relation to transactions with related parties.

As provided for in the policy, transactions with related parties are carried out at usual market prices and rates.



BB Seguridade has an agreement with the controlling shareholder Banco do Brasil, signed on December 20, 2012, with a term of 20 years, it has been updated, through an amendment, on July 24, 2023. BB Seguridade reimburses the Bank direct and indirect expenses and costs determined by apportionment criteria, arising from the use of staff and material, technological and administrative resources necessary to maintain activities and sell products in the banking channel.

BB Seguridade also has an agreement with its subsidiaries BB Corretora and BB Seguros, signed on June 15, 2016, with a term of 20 years, having been updated, through an amendment, on December 6, 2017. BB Brokerage and BB Seguros reimburse BB Seguridade for direct and indirect expenses and costs determined by apportionment, resulting from the use of staff, physical space and material, technological and administrative resources necessary to maintain activities.

The agreements aim to capture synergies arising from the sharing of resources and the economy in their use, based on the apportionment criteria defined based on calculation methodologies provided for in the agreement, observing the effective use of resources. The apportionment amounts are calculated and paid monthly.

The costs of salaries and other benefits granted to key management personnel of the BB Seguridade (Executive Board, Audit Committee, Board of Directors, and Fiscal Council):

		R\$ thousand
	1 <sup>st</sup> Quarter 2024	1st Quarter 2023
Short-term benefits	2,793	3,089
Fees and social charges	1,955	2,060
Executive Board	1,438	1,583
Audit Committee	198	181
Board of Directors	89	86
Fiscal Council	71	65
Party Transactions Committee	40	36
Risks and capital Committee	119	109
Variable Remuneration (1)	699	872
Other (2)	139	157
Variable Wage Program <sup>(3)</sup>	1,222	1,124
Total	4,015	4,213

- In 1st Quarter 2024, refers to the value in kind of settlement of the Administrators' Variable Remuneration Program (PRVA) of 2023. In 1st Quarter 2023, gross value, before the discount related to Income Tax.
- 2) Benefits considered: medical care, health assessment (promotion and prevention actions in occupational health), life insurance, removal advantage (partial cost of expenses in case of removal to other locations) and supplementary pension plan of the administrators.
- 3) In 1<sup>st</sup> Quarter 2024, refers to the cost of shares relating to the installments of the share-based payment programs for 2019, 2020, 2021, 2022 and 2023. In 1<sup>st</sup> Quarter 2023, refers to the cost of shares relating to the installments of the share-based payment programs for 2018, 2019, 2020, 2021 and 2022. Gross value, before the income tax discount.

In April 2023, through the approval of the Global Remuneration of Administrators and other members of Statutory Boards and Committees for the period from April 2023 to March 2024, which took place at the Ordinary General Meeting held on April 28, 2023, there was the application adjustment of 9% in the remunerations received by members of the Executive Board and Statutory Councils and Committees, as per item "c" below. The adjustment has an impact on the total expenses of these bodies in the 1<sup>st</sup> quarter 2024. Furthermore, the decrease in the fees and charges of the Executive Board in the 1<sup>st</sup> quarter 2024 compared to the 1<sup>st</sup> quarter 2023 is related to the vacancy in the role of Chief Executive Officer from December 26, 2023, to February 19, 2024. According to the variable remuneration policy of BB Seguridade, established in accordance with Law 6.404/1976, Article 152, and Accounting Pronouncements Committee 10 - CPC 10 (R1) [IFRS 2] - Share-based Payment, the part of variable remuneration of the Executive Board is paid in shares.

BB Seguridade does not provide post-employment benefits to its key management personnel or to its employees.


Current personnel costs are reimbursed to the controller Banco do Brasil S.A., under the employee assignment agreement, in the period in which they are allocated to the Company's activities.

The Group trades banking transactions with its Controller, Banco do Brasil S.A. such as current account deposits (unpaid), use of corporate cards issued by the Bank, financial applications, service deliveries and warranty in conditions equivalent to those available to other customers.

The Group does not grant loans to its Directors, Fiscal Council members, Board of Directors, and Audit Committee.

BB Seguros has commercialization contracts for insurance products in the banking channel with all its investees, the main ones being listed below:

- Brasilseg Companhia de Seguros S.A. and Aliança do Brasil Seguros S.A., subsidiaries of BB Mapfre Participações S.A., for the sale of insurance, signed on June 30, 2011, valid until June 30, 2031, renewable for subsequent periods of 5 years.
- Brasilprev Seguros e Previdência S.A., for the sale of private pension plans, signed on October 06, 1999, for a period of 5 years, automatically renewable for equal periods.



• Brasilcap Capitalização S.A., for the sale of capitalization bonds, signed on July 14, 1999, for a period of 5 years, automatically renewable for equal periods.

The schedules below introduce the main transactions involving the companies within the effective utilization of resources:

#### a) Summary of related party transactions

#### **BB Seguridade - Controller**

				R\$ thousand	
	March 3	March 31, 2024		Dec 31, 2023	
	Banco do Brasil	Subsidiaries (1)	Banco do Brasil	Subsidiaries (1)	
Assets					
Cash and cash equivalents	310,326		645,070		
Dividends/interest on equity receivable		-		2,362,126	
Receive with related parties		9,043		10,417	
Liabilities					
Social and statutory obligations	203	-	1,626,642		
Obligations with related parties	9,427		9,203		

				R\$ thousand
	1st Quarter 2024		1 <sup>st</sup> Quarter 2023	
	Banco do Brasil	Subsidiaries (1)	Banco do Brasil	Subsidiaries (1)
Income				
Interest earnings of financial instruments	16,345		1,767	
Personnel expenses	(2,897)		(3,640)	
Administrative expenses (2)	(383)		(411)	
Monetary assets changes		33,904	-	77,483
Monetary liabilities changes	(25,425)		(51,198)	

<sup>(1)</sup> BB Seguros and BB Corretora.

#### **BB Seguridade – Consolidated**

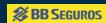
				R\$ thousan
	March 31, 2024		Dec 31, 2023	
	Banco do Brasil	Associates and joint ventures (1)	Banco do Brasil	Associates and joint ventures (1)
Assets				
Cash and cash equivalents	3,472,109		4,752,742	
Dividends/interest on equity receivable				444
Commissions to be received		2,272,453		2,097,779
Liabilities				
Social and statutory obligations	203		1,626,642	
Obligations with related parties (2)	24,936	59,039	29,430	58,792
Unearned Commissions		4,976,388	-	4,571,572

				R\$ thousand
	1 <sup>st</sup> Quarter 2024		1 <sup>st</sup> Quarter 2023	
	Banco do Brasil	Associates and joint ventures (1)	Banco do Brasil	Associates and joint ventures (1)
Income				
Interest earnings of financial instruments	107,403		146,437	
Income from Commission	-	1,306,274		1,164,454
Personnel expenses	(21,139)		(19,562)	
Administrative expenses/costs of services provided <sup>(2)</sup>	(52,797)	-	(55,320)	
Monetary liabilities changes	(25,425)		(51,198)	-

<sup>(1)</sup> Related companies BB MAPFRE Participações S.A. and its subsidiaries, Brasilprev Seguros e Previdência S.A. Brasilcap Capitalização S.A. and Brasildental S.A.

Refers to expenses as sharing contract customer data, use of staff, distribution network and resource materials technological and administrative, between the Banco do Brasil, BB Seguridade, BB Corretora and BB Seguros.

Refers to expenses as sharing contract customer data, use of staff, distribution network and resource materials technological and administrative, between the Banco do Brasil, BB Seguridade, BB Corretora and BB Seguros.



#### b) Compensation Paid to Employees and Directors

On April 15, 2021, and May 27, 2021, an agreement of assignment new version of employees of Banco do Brasil S.A, to BB Seguridade, for the office of Director levels, Management and other positions of trust was signed. The Banco do Brasil S.A. continues to process the payroll of the transferred employees, receiving a monthly repayment of all current costs from BB Seguridade. On March 31, 2024, there were 188 employees assigned (176 on March 31, 2023), considering those occupying non-statutory and statutory functions (Executive Board).

#### c) Remuneration of employees and managers

Monthly wages paid to employees and Directors of the BB Seguridade S.A.

		In Reais
	March 31, 2024	Dec 31, 2023
Management (1)		
Director-President	67,105,66	67,105,66
Director	56,873,42	56,873,42
Council members (2)		
Board of Directors	6,438,41	6,438,41
Fiscal Council	6,438,41	6,438,41
Audit Committee - Member	10,758,58	10,758,58
Risk and Capital Committee	10,758,58	10,758,58
Employees (3)		
Lowest salary	8,075,41	8,075,41
Highest salary	48,253,43	48,253,43
Average salary	18,532,25	18,502,43

<sup>(1)</sup> Application of a 9% adjustment to the remunerations received by members of the Executive Board, approved by the Ordinary General Meeting held on April 28, 2023.

#### d) Compensation and Benefits of Employees and Managers

	Dec 31, 2023	Dec 31, 2022
Management (1)		
Lowest salary	182,069.57	167,011.02
Highest salary	193,388.41	203,696.47
Average salary	187,942.54	178,034.43
Employees (2)		
Lowest salary	10,008.95	6,368.24
Highest salary	73,428.84	69,546.24
Average salary	25,576.89	24,952.49
Beneficious (3)	5,154.74	4,794.99

<sup>(1)</sup> Average monthly remuneration for the period of Directors who held the position during all months of the respective period, including the Chief Executive Officer, considering variable remuneration and benefits offered, except social charges.

<sup>(2)</sup> Application of a 9% adjustment to the remunerations received by members of the Boards and Statutory Committees, approved by the Ordinary General Meeting held on April 28, 2023.

<sup>(3)</sup> Application of a 4.58% adjustment to the remuneration received by workers law consolidation employees, in accordance with the category agreement, effective from September 2023.

<sup>(2)</sup> Average monthly remuneration for the period of Employees who have remained with the company during all months of the respective period, considering expenses with salaries, personal benefits, commissions, bonuses, additional payments, overtime, and other expenses linked to remuneration, including benefits offered, except social charges.

<sup>(3)</sup> Overall average value of benefits offered to Employees, considering, for example, medical and dental assistance, food and meal allowances, daycare allowance, transportation allowance, supplementary pension.



KPMG Auditores Independentes Ltda.
SAI/SO, Área 6580 - Bloco 02, 3º andar, sala 302 - Torre Norte
ParkShopping - Zona Industrial (Guará)
Caixa Postal 11619 - CEP: 71219-900 - Brasília/DF - Brasil
Telefone +55 (61) 3362 3700
kpmg.com.br

(A free translation of the original report in Portuguese on Individual and Consolidated Interim Financial Information)

# Report on Review of Individual and Consolidated Interim Financial Statements

To the Board of Directors, Management, and Shareholders of **BB Seguridade Participações S.A.**Brasília - DF

#### Introduction

We reviewed the individual and consolidated interim financial statements of BB Seguridade Participações S.A. ("Company"), which comprise the individual and consolidated balance sheet as of March 31, 2024, the corresponding individual and consolidated statements of income, comprehensive income, changes in equity, and cash flows for the three-month period ended on that date, as well as the corresponding explanatory notes, comprising the main accounting policies.

The Company's management is responsible for preparing the individual interim financial statements in accordance with accounting practices adopted in Brazil and the consolidated interim financial statements in accordance with accounting practices adopted in Brazil and with the International Financial Reporting Standards (IFRS) issued by the International Accounting Standards Board (IASB). Our responsibility is to express a conclusion on these interim financial statements based on our review.

#### Scope of the Review

We conducted our review in accordance with Brazilian and International Standards on Review Engagements (NBC TR 2410 - Review of Interim Information Conducted by the Entity's Auditor and ISRE 2410 - Review of Interim Financial Information Performed by the Independent Auditor of the Entity, respectively). The review of interim financial statements consists of making inquiries, primarily of those responsible for financial and accounting matters, and applying analytical and other review procedures. The scope of a review is significantly smaller than that of an audit conducted in accordance with Brazilian and International Standards on Auditing and, consequently, did not allow us to obtain assurance that we have become aware of all significant matters that could be identified in an audit. Therefore, we do not express an audit opinion.



#### Conclusion on the Individual Interim Financial Statements

Based on our review, we are not aware of any facts that would lead us to believe that the individual interim financial statements mentioned above do not adequately present, in all material respects, the individual financial position of BB Seguridade Participações S.A. as of March 31, 2024, the individual performance of its operations, and its individual cash flows for the three-month period ended on that date, in accordance with accounting practices adopted in Brazil.

#### Conclusion on the Consolidated Interim Financial Statements

Based on our review, we are not aware of any facts that would lead us to believe that the consolidated interim financial statements mentioned above do not adequately present, in all material respects, the consolidated financial position of BB Seguridade Participações S.A. as of March 31, 2024, the consolidated performance of its operations, and its consolidated cash flows for the three-month period ended on that date, in accordance with accounting practices adopted in Brazil and with the International Financial Reporting Standards (IFRS) issued by the IASB.

#### Other Matters - Statement of Value Added

The individual and consolidated interim financial statements include individual and consolidated statement of value added ("DVA") for the three-month period ended on March 31, 2024, prepared under the responsibility of the Company's management, presented as supplementary information for the purposes of IAS 34. These statements were subjected to review procedures performed in conjunction with the review of the individual and consolidated interim financial statements, with the objective of concluding whether they are reconciled with the individual and consolidated interim financial statements and accounting records, as applicable, and whether their form and content are in accordance with the criteria defined in Technical Pronouncement CPC 09 - Statement of Value Added. Based on our review, we are not aware of any material fact that would lead us to believe that these individual and consolidated statements value added were not prepared, in all material respects, in accordance with the criteria defined in this standard and consistently with the individual and consolidated interim financial statements taken as a whole.



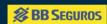
#### Corresponding amounts

The corresponding amounts relating to the individual and consolidated balance sheets as of December 31, 2023, were audited by other independent auditors who issued their report without any modifications dated February 2, 2024, and the individual and consolidated statements of income, comprehensive income, changes in equity, and cash flows for the three-month period ended on March 31, 2023, were previously reviewed by other independent auditors who issued their report without any modifications dated May 12, 2023. The corresponding amounts relating to the individual and consolidated statement of value added ("DVA") for the three-month period ended on March 31, 2023, were subjected to the same review procedures by those independent auditors, and based on their review, those auditors issued a report stating that they were not aware of any material fact that would lead them to believe that the individual and consolidated DVA were not prepared, in all material respects, in accordance with the individual and consolidated interim financial statements taken as a whole.

Brasilia, May 3, 2024

KPMG Auditores Independentes CRC SP- 014428/O-6 F-DF

Original report in Portuguese signed by Pedro Henrique Moura Machado Contador CRC GO-022139/O-4



# DECLARATION OF THE MEMBERS OF THE EXECUTIVE BOARD ABOUT THE FINANCIAL STATEMENTS

In accordance with Article 27 of CVM Rule 80, dated March 29, 2022, I declare that I have reviewed the Financial Statements for the fiscal year ended on March 31, 2024, of the BB Seguridade Participações S.A. and, based on subsequent discussions, I agree that such statements reflect fairly, in all material respects, the financial position for the period presented.

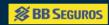
Brasília, May 03, 2024.

André Gustavo Borba Assumpção Haui Chief Executive Officer

Bruno Alves do Nascimento Chief Strategy Officer

Allan Trancoso Ferraz Silva Chief Commercial Officer

Rafael Augusto Sperendio Chief Financial Officer



# DECLARATION OF THE MEMBERS OF THE EXECUTIVE BOARD ON THE REPORT OF THE INDEPENDENT AUDITORS

In accordance with Article 27 of CVM Rule N. 80, dated March 29, 2022, I declare that based on my knowledge, the planning submitted by the auditors and the subsequent discussions on the audit results, I agree with the opinions expressed in the KPMG Independent Auditors' report, dated May 03, 2024, related to the financial statements of BB Seguridade Participações S.A. for the fiscal year ended March 31, 2024, there being no disagreement.


Brasília, May 03, 2024.

André Gustavo Borba Assumpção Haui Chief Executive Officer

Bruno Alves do Nascimento Chief Strategy Officer

Allan Trancoso Ferraz Silva Chief Commercial Officer

Rafael Augusto Sperendio Chief Financial Officer



#### **MEMBERS OF THE MANAGEMENT BODIES**

#### **DIRECTOR-PRESIDENT**

André Gustavo Borba Assumpção Haui

#### **DIRECTORS**

Allan Trancoso Ferraz Silva

Bruno Alves do Nascimento

Rafael Augusto Sperendio

#### **BOARD OF DIRECTORS**

Kamillo Tononi Oliveira Silva (President)

André Gustavo Borba Assumpção Haui

Gilberto Lourenço da Aparecida

Guilherme Santos Mello

Marcos Rogério de Souza

Maria Carolina Ferreira Lacerda

#### **FISCAL COUNCIL**

Francisco Olinto Velo Schmitt

Marcelo Henrique Gomes da Silva

Rafael Rezende Brigolini

#### **AUDIT COMMITTEE**

Luiz Claudio Moraes

Artemio Bertholini

Gilberto Lourenço da Aparecida

Manoel Gimenes Ruy

Roberto Lamb

#### **ACCOUNTANT**

Pedro Kiefer Braga

CRC-DF 020.786/O-0

CPF 027.782.029-43